



LEADING THE FIGHT AGAINST FIRE

With Integrated Solutions

Steel Recon Industries was established in 1974 and wholly owned by SRII Group.

Our network of more than 70 distributors in the Asia Pacific, Middle East, Europe, the African continent and USA, assures our customers of fast, efficient delivery of SRI products. Our capabilities in design and manufacturing allow us to provide our clients, innovative solutions to the most challenging fire fighting applications. Our trained team of fire protection engineers, support specialists and skilled technicians are well experienced in interpreting specifications and requirements of international standards and Fire & Safety enforcement authorities.

We are committed to provide the most comprehensive and reliable fire fighting equipment and services to protect lives and properties. Our customers can be assured of the best from design. manufacturing to delivery, installation, training and support services to ensure optimum performance of the systems.

With Quality

SRI's full range of fire fighting products are manufactured to international standards

- British Standard (BS)
- European Standard (EN)
- Australian Standard (AS)
- Singapore Standard (SETSCO)
- Underwriter Laboratories Standard (UL)
- Malaysian Standard (MS)

We are ISO9001 certified by Quality Assurance Services, Australia (QAS) and certification by IQNet.

With Premier Fire System

To complete SRI's own manufactured products, we have extended specialized equipment providing our customers a one-roof total fire protection system.

Our fire systems include:

- * SR-200 System (HFC227ea)
 - * CO2 System
- * Foam System


- * Fine Water Spray System
- * Inertec System (inert Gas)
- * Fire Detection System

With Research & Development

It is our endless and firm commitment into research and development of SRI's products for our customer's needs and problems in the fire industry.



SRI foundry manufactures a wide range of cast products. Casting methods include pressure die casting, gravity die casting and sand mould casting. With our modern casting facility such as the electrical induction furnace and many years of foundry works experience, SRI is able to offer high quality product which is internationally accepted. Our production line is equipped with modern CNC machinery such as milling machine center, turning lathe and turret punching. These facilities ensure accuracy and speed of the machining process.



Sand Core Mounting



▲ CNC Lathe Machine



SRI's modern facility allows the company to manufacture high quality hose reels, hoses, fire extinguishers, and cabinets by using advanced computer aided manufacturing methods, a CAD/CAM operated sheet metal machine, automated paintshop for surface pre-treatment and powder coat painting.

With continuous improvement

in our manufacturing process we are able to provide quality products at competitive prices.



Hose Reel Deep Draw



▲ Spectrometer Testing




▲ CO2 Fire Extinguisher Filling

SRI is committed to satisfy its customers by providing quality products. SRI is an ISO 9001 certified company by the internationally recognised Quality Assurance Services Australia. Our quality system ensures every stage of production process is under total control.

CERTIFIKAT

Certificate

Hyd.





Warehouse

Fire Extinguisher Powder Filling



FIRE HOSE REEL













HRS061-MS-722-RD







- **FEATURES** Side plates red epoxy powder finishing
- Automatic hose reel has integrated automatic stop valve which will open after 2 revolution of the reel
- Threaded Inlet connection
- Outlet connection for hose can be rotated for left and right direction
- Waterways made from non ferrous metals which ensure corrosion free*
- Maximum working pressure 12bar, test pressure 18bar (EN671-1)
 Maximum working pressure 10bar, test pressure 17bar (AS1221)
- · Side plates available in stainless steel

SRI fire hose reels are tested and approved to European Standard EN671-1 by British Standards Institution and to Australian Standards AS1221 by QAS Australia.

Code No.	Drum Size	Hose Diameter x Length	Depth of Hose Reel	Туре				
SIRIM, SETSCO approved BS EN671-1								
HRS038-SS-022-RD	22"(559mm)	25mm x 30m	350mm	Swing Manual				

Code No.	Drum Size	Hose Diameter x Length	Depth of Hose Reel	Туре
HRS038-MS-022-RD	22"(559mm)	25mm x 30m	350mm	Swing Manual
HRS038-MS-722-RD	22"(559mm)	25mm x 30m	290mm	Swing Manual
HRS038-MS-019-RD	19"(483mm)	25mm x 30m	350mm	Swing Manual
HRS038-MS-722-FS	22"(559mm)	25mm x 30m	350mm	Swing Manual Flat Surface
HRS037-MS-019-RD	19"(483mm)	19mm x 30m	350mm	Swing Manual
HRS037-MS-022-RD	22"(559mm)	19mm x 30m	350mm	Swing Manual
HRS036-MS-022-RD	22"(559mm)	25mm x 30m	310mm	Fixed Manual
HRS036-MS-722-RD	22"(559mm)	25mm x 30m	240mm	Fixed Manual
HRS036-MS-019-RD	19"(483mm)	25mm x 30m	310mm	Fixed Manual
HRS035-MS-019-RD	19"(483mm)	19mm x 30m	310mm	Fixed Manual
HRS035-MS-022-RD	22"(559mm)	19mm x 30m	310mm	Fixed Manual
HRS061-MS-722-RD	22"(559mm)	25mm x 30m	290mm	Swing Automatic
HRS060-MS-719-RD	19"(483mm)	19mm x 30m	290mm	Swing Automatic
HRS056-MS-722-RD	22"(559mm)	25mm x 30m	240mm	Fixed Automatic
HRS055-MS-719-RD	19"(483mm)	19mm x 30m	240mm	Fixed Automatic

Code No.	Drum Size	Hose Diameter x Length	Depth of Hose Reel	Туре	
BSI approved to BS E	N671-1*	•			
HRS033-SS-022-RD	22"(559mm)	25mm x 30m	290mm	Swing Manual	
HRS034-SS-022-RD	22"(559mm)	19mm x 30m	290mm	Swing Manual	
HRS031-SS-022-RD	22"(559mm)	25mm x 30m	240mm	Fixed Manual	
HRS032-SS-022-RD	22"(559mm)	19mm x 30m	240mm	Fixed Manual	
HRS029-SS-022-RD	22"(559mm)	25mm x 30m	290mm	Swing Automatic	
HRS030-SS-022-RD	22"(559mm)	19mm x 30m	290mm	Swing Automatic	
HRS027-SS-022-RD	22"(559mm)	25mm x 30m	240mm	Fixed Automatic	
HRS028-SS-022-RD	22"(559mm)	19mm x 30m	240mm	Fixed Automatic	
SAI-Global approved	to AS / NZS 1221		•		
HRS035-GI-019-RD	19"(483mm)	19mm x 36m	310mm	Fixed Manual	
HRS037-GI-019-RD	19"(483mm)	19mm x 36m	350mm	Swing Manual	
HRS154-MS-600-RD	23.6"(600mm)	19mm x 36m	210mm	Fixed Manual	



EUROPEAN FIRE HOSE REEL

















EUROPEAN FIRE HOSE REEL TYPE 1

The SRI Euro fire hose reels has been tested and approved to EN 671-1 by British Standard Institution* and SP Lab Sweden.** This range for fire hose reel has a slimmer design which can fit into smaller depth. For swing hose reel the inlet of the hose reel is fitted with a flexible hose and coupling for connection to the control valve for water supply.

(SWING TYPE)

Code No.	Drum Size	Hose Diameter x Length	Depth of Hose Reel (A)	Туре
HRS072-MS-660-RD	660mm	25mm x 40m	230mm	Swing Manual
HRS072-MS-600-RD	600mm	25mm x 35m	230mm	Swing Manual
HRS072-MS-M22-RD*	559mm	25mm x 30m	230mm	Swing Manual
HRS073-MS-600-RD	600mm	25mm x 30m	200mm	Swing Manual
HRS073-MS-M22-RD	559mm	25mm x 25m	200mm	Swing Manual
HRS079-MS-600-RD	600mm	25mm x 20m	160mm	Swing Manual
HRS076-MS-660-RD	660mm	25mm x 30m	190mm	Swing Manual
HRS080-MS-600-RD	600mm	19mm x 40m	200mm	Swing Manual
HRS089-MS-600-RD	600mm	19mm x 30m	160mm	Swing Manual
HRS089-MS-022-RD	559mm	19mm x 25m	160mm	Swing Manual
HRS078-MS-022-RD	559mm	25mm x 30m	230mm	Swing Automatic
HRS077-MS-660-RD	660mm	25mm x 30m	190mm	Swing Automatic

(FIXED TYPE)

Code No.	Drum Size	Hose Diameter x Length	Depth of Hose Reel (A)	Туре
HRS150-MS-600-RD	600mm	25mm x 30m	210mm	Fixed Manual
HRS150-MS-022-RD	559mm	25mm x 25m	210mm	Fixed Manual
HRS151-MS-600-RD	600mm	25mm x 20m	170mm	Fixed Manual
HRS152-MS-600-RD	600mm	19mm x 30m	170mm	Fixed Manual
HRS074-MS-022-RD	559mm	19mm x 25m	170mm	Fixed Manual

EUROPEAN FIRE HOSE REEL TYPE 3 (SWING TYPE) - DETACHABLE

10 1111101 1 1 1 1 1	-,						
Code No.	Drum Size	Hose Diameter x Length	Depth of Hose Reel (A)	Туре			
HRS072-MS-025-T2	559mm	25mm x 30m	230mm	Swing Manual			
HRS072-MS-025-T3	559mm	25mm x 30m	230mm	Swing Manual			

EUROPEAN FIRE HOSE REEL TYPE 2 (SWING TYPE) - DETACHABLE

Code No.	Drum Size	Hose Diameter x Length	Depth of Hose Reel (A)	Туре
HRS171-MS-025-E2**	600mm	25mm x 30m	262mm	Swing Manual
HRS173-MS-020-E2**	600mm	20mm x 30m	262mm	Swing Manual

EUROPEAN FIRE HOSE REEL TYPE 2 (FIXED TYPE) - DETACHABLE

Code No.	No. Drum Size		Depth of Hose Reel (A)	Туре				
HRS170-MS-025-E2**	600mm	25mm x 30m	208mm	Fixed Manual				
HRS172-MS-020-E2**	600mm	20mm x 30m	160mm	Fixed Manual				



FRENCH FIRE HOSE REEL



HRS211-MS-020-RD



HRS215-MS-033-RD

FEATURES

- · Side plates red epoxy powder finishing
- Outlet connection for hose can be rotated for left and right direction (only for 19mm and 25mm hoses)
- · Waterways made from non ferrous metals which ensure corrosion free

Code No.	Туре	Drum Size	Hose Diameter x Length	Depth of Hose Reel	Working Pressure	Test Pressure
HRS210-MS-020-RD	Fixed Manual	600mm	19mm x 30m	190mm	12bar	18bar
HRS211-MS-020-RD	Swing Manual	600mm	19mm x 30m	330mm	12bar	18bar
HRS212-MS-025-RD	Fixed Manual	600mm	25mm x 30m	230mm	12bar	18bar
HRS213-MS-025-RD	Swing Manual	600mm	25mm x 30m	330mm	12bar	18bar
HRS214-MS-033-RD	Fixed Manual	600mm	33mm x 30m	400mm	7bar	10.5bar
HRS215-MS-033-RD	Swing Manual	Joonnin	33mm x 30m	400mm	7bar	10.5bar

HOLLAND FIRE HOSE REEL



HRS180-MS-020-E3

Approved by:







FEATURES

- Side plates red epoxy powder finishing
 Outlet connection for hose can be rotated for left and right direction

Code No.	Туре	Drum Size 480mm	Hose Diameter x Length	Depth of Hose Reel	Working Pressure	Test Pressure
HRS180-MS-020-E3	Fixed Manual	480mm	19mm x 20m	205mm	12bar	18bar
HRS181-MS-020-E3	Fixed Manual	480mm	19mm x 25m	205mm	12bar	18bar
HRS182-MS-020-E3	Fixed Manual	600mm	19mm x 30m	232mm	12bar	18bar
HRS183-MS-020-E3	Fixed Manual	600mm	19mm x 20m	148mm	12bar	18bar
HRS184-MS-020-E3	Fixed Manual	600mm	19mm x 25m	148mm	12bar	18bar
HRS185-MS-020-E3	Fixed Manual	Coomin	19mm x 30m	157mm	12bar	18bar



HOSE REEL NOZZLES



HRS032-PS-020-CH HRS032-PS-025-CH

-CH HRS032-PS-020-RD -CH HRS032-PS-025-RD



HRS057-PS-020-RD HRS057-PS-025-RD



HRS065-GM-020-RD HRS065-GM-025-RD



HRS050-GM-020-CH HRS050-GM-025-CH



HRS039-GM-020-CH HRS039-GM-025-CH HRS039-GM-020-NA HRS039-GM-025-NA



HRS167-GM-020-CH HRS167-GM-025-CH

SRI hose reel nozzles are designed, tested and approved to meet European Standard EN671-1 and Australian Standard AS 1221. Nylon and ABS material complies to again test in accordance to ISO4892-2.2

Nylon and ABS material complies to ageing test in accordance to ISO4892-2.2. Throw range position at $0.6M~30\pm$ inclination, in accordance to EN671-1 Clause 10.4 Flowrate meets the equivalent nozzle diameter of 6mm in accordance to EN671-1.

PLASTIC CHROME JET & SPRAY NOZZLE PLASTIC RED JET & SPRAY NOZZLE

Code No.	Setting	Material	Finishing	Inlet Size	Flowrate @ 30Psi	Throwrange @
					(2.0 BAR)	30Psi (2.0 BAR)
HRS032-PS-020-RD	Jet / Spray	ABS/Brass	Red	3/4" (19 mm)	27L/MIN (JET)	11.0M
HRS032-PS-025-RD	Jet / Spray	ABS/Brass	Red	1" (25 mm)	35L/MIN (JET)	11.0M
HRS032-PS-020-CH	Jet / Spray	ABS/Brass	Chrome	3/4" (19 mm)	27L/MIN (JET)	11.0M
HRS032-PS-025-CH	Jet / Spray	ABS/Brass	Chrome	1" (25 mm)	35L/MIN (JET)	11.0M

PLASTIC JET & SPRAY NOZZLE EUROPEAN JET & SPRAY NOZZLE

Code No.	Setting	Material	Finishing	Inlet Size	Flowrate @ 30Psi	Throwrange @
					(2.0 BAR)	30Psi (2.0 BAR)
HRS065-GM-020-RD*	Jet/Spray	Nylon/Brass	Red	3/4" (19mm)	27L/MIN (JET)	11.5M
HRS065-GM-025-RD*	Jet/Spray	Nylon/Brass	Red	1" (25mm)	35L/MIN (JET)	11.5M
HRS057-PS-020-RD	Jet/Spray	Nylon	Red	3/4" (19mm)	27L/MIN (JET)	11.0M
HRS057-PS-025-RD	Jet/Spray	Nylon	Red	1" (25mm)	35L/MIN (JET)	11.0M

^{*} Nozzle use in EN671-1 approved Hosereel.

CHROME FINISHED JET NOZZLE BRASS FINISHED JET & SPRAY NOZZLE CHROME FINISHED JET & SPRAY NOZZLE

Code No.	Setting	Material	Finishing	Inlet Size	Flowrate @ 30Psi	Throwrange @
					(2.0 BAR)	30Psi (2.0 BAR)
HRS050-GM-020-CH	Jet	Brass	Chrome	3/4" (19 mm)	27L/MIN	11.0M
HRS050-GM-025-CH	Jet	Brass	Chrome	1" (25 mm)	32L/MIN	11.0M
HRS039-GM-020-CH	Jet / Spray	Brass	Chrome	3/4" (19 mm)	27L/MIN (JET)	11.0M
HRS039-GM-025-CH	Jet / Spray	Brass	Chrome	1" (25 mm)	32L/MIN (JET)	11.0M
HRS039-GM-020-NA	Jet / Spray	Brass	Chrome	3/4" (19 mm)	27L/MIN (JET)	11.0M
HRS039-GM-025-NA	Jet / Spray	Brass	Chrome	1" (25 mm)	32L/MIN (JET)	11.0M

LEVER BALL VALVE JET & SPRAY NOZZLE

Code No.	Setting	Material	Finishing	Inlet Size	Flowrate @ 30Psi (2.0 BAR)	Throwrange @ 30Psi (2.0 BAR)
HRS167-GM-020-CH	Jet / Spray	Brass	Chrome	3/4" (19 mm)	27L/MIN (JET)	12M
HRS167-GM-025-CH	Jet / Spray	Brass	Chrome	1" (25 mm)	32L/MIM (JET)	12M





FRENCH JET & SPRAY NOZZLE

Code No.	Setting	Material	Finishing	Inlet Size	Flowrate @ 30Psi	Throwrange @
					(2.0 BAR)	30Psi (2.0 BAR)
HRS065-GM-020-FN	Jet / Spray	Nylon/Brass	Red	M24 x 2.0	27L/MIN (JET)	11.0M
HRS065-GM-025-FN	Jet / Spray	Nylon/Brass	Red	M24 x 2.0	27L/MIN (JET)	11.0M
HRS065-GM-033-FN	Jet / Spray	Nylon/Brass	Red	M36 x 2.0	92L/MIN (JET)	11.0M



HOSE REEL ACCESSORIES



HOSE GUIDE

Hose guide is used to ease the withdrawal of hose from fixed hose reel.

Code No.	Description	Material
HRS052-PS-STD-RD	Wall Mounting	Red Plastic
HRS052-MS-STD-ZP	Wall Mounting	Steel / Nylon Roller
HRS052-LA-STD-NA	Mounting at inlet pipe	Steel / Nylon Roller



PRESSURE REDUCING VALVE

Pressure reducing valve is required for the hose reel system to reduce the pressure at the inlet of the hose reel to the nominal working pressure.

Code No.	Size	Working Pressure	Material
HRS063-GM-025-NA	25mm (1")	Max. inlet pressure up to 20 bar (290 psi)	Brass
HRS063-GM-050-NA	50mm (2")	Outlet pressure between 1 to 4 bar (14.5 to 58 psi)	Brass





HRS060-MS-XXX-XX

HOSE REEL WALL BRACKET

The wall bracket allows the hose reel swing or fixed to be easily installed within a short time. The wall bracket is first fixed on to the wall or mounting structure and then the hose reel is slotted into the bracket. The wall bracket also allows minor adjustments of the hose reel height thereby easing the connection of the inlet pipe. The wall bracket

Code No.	Description	Material
HRP057-MS-XXX-XX	Swing Hose Reel	Mild Steel
HRP060-MS-XXX-XX	Fixed Hose Reel	Mild Steel
HRP060-SS-XXX-XX	Fixed Hose Reel	Stainless Steel
HRP471-MS-EUR-RD	Fixed Hose Reel	Mild Steel



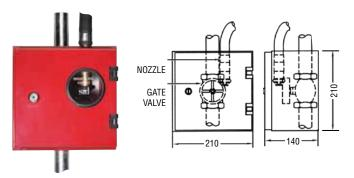
STOP VALVE, STOP VALVE WITH NOZZLE LOCKING DEVICE BALL VALVE AND BALL VALVE WITH COMPRESSION FITTING

As required by British Standard, stop valves should be installed at the inlet of all hose reels and it should have a feature to ensure that the nozzle can only be released after opening the valve. SRI has provided an ingenious solution with a quick opening ball valve and nozzle locking device.

Code No.	Size	Material	Working Pressure
HRS109-GM-025-NA	25mm (1") ball valve with nozzle locking device	Brass	14 Bar (203 psi)
HRP436-GM-025-CH	25mm (1") ball valve	Chrome	17 Bar (250 psi)
HYC122-GM-025-XX	25mm (1") gate valve	Brass	15.8 Bar (230 psi)
HRS168-BR-025-NA	25mm (1") ball valve with compression fitting For Euro Type 2 Hosereel	Brass	15.8 Bar (230 psi)

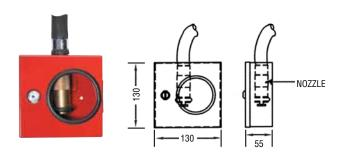


HOSE REEL ACCESSORIES



NOZZLE BOX MODEL A

TECHNICAL SPECIFICATION		
Dimension	210mm (W) x 210mm (H) x 140mm (D)	
Capacity	1 No Gate Valve and 1 No Nozzle	
Thickness	0.9mm	
Installation	Wall Mounted	
Paint Finish	Epoxy Powder Red	
Material	Mild Steel	
Code No.	HRS071-MS-STD-RD	



NOZZLE BOX MODEL B

TECHNICAL SPECIFICATION		
Dimension	130mm (W) x 130mm (H) x 55mm (D)	
Capacity	1 No Nozzle	
Thickness	0.9mm	
Installation	Wall Mounted	
Paint Finish	Epoxy Powder Red	
Material	Mild Steel / Aluminum Alloy	
Code No.	HRS048-MS-STD-RD / HRS048-LA-STD-RD	

SRI fire hoses are tested to European Standard EN 694 and

FIRE HOSE (HOSE REEL)



Optional: Length of Hose 15m to 100m available upon request.

NOLLEE BOX MODEL E

SPECIFICATION:

Australian Standard AS 1221.



EN 694

Code No.	HRS044	HRS068
Size	3/4" (19mm), 1" (25mm)	11/4" (33mm)
Working Pressure	174Psi (12 Bar)	102Psi (7 Bar)
Minimum Burst Pressure	609Psi (42 Bar)	355Psi (24.5 Bar)
Proof Pressure	348Psi (24 Bar)	203Psi (14 Bar)
Colour	Red or Black	Black



SETSCO EN 694 Approved with Hosereel & Nozzle

Code No.	HRS069
Size	³ ⁄ ₄ " (19mm) / 1" (25mm)
Working Pressure	174Psi (12 Bar)
Minimum Burst Pressure	609Psi (42 Bar)
Proof Pressure	348Psi (24 Bar)
Colour	Red or Black





ASINZS 1221 EUC1355 Gertification No: PS005704	
Code No.	HRS041
Size	³ ⁄ ₄ " (19mm) / 1" (25mm)
Working Pressure	174Psi (12 Bar)
Minimum Burst Pressure	609Psi (42 Bar)
Proof Pressure	348Psi (24 Bar)
Colour	Red or Black

SRI fire hoses are also available with size (1½") 38mm

Code No.	HRS041 / HRS044 / HRS069
Size	1½" (38mm)
Working Pressure	102Psi (7 Bar)
Minimum Burst Pressure	355Psi (24.5 Bar)
Proof Pressure	203Psi (14 Bar)
Colour	Red or Black



CONTINUOUS FLOW HOSE REEL



- Available with 34", 1", 114" & 112" with 15m to 50m hoses. Detachable rewinding handle
- Material: Aluminum Alloy / Mild Steel
- Optional: Trolley unit and Cabinet
- Application Area: Industrial Plant and wash down stations

TECHNICAL SPECIFICATION			
Size	3/4"	1"	1½" / 1¼"
Maximum Working Pressure	15 bar (230psi)	15 bar (230psi)	15 bar (230psi)
Overall Dimension (exclude rewind handle)	700mm (H) x 750mm (W) x 650mm (D)		700mm (H) x 1000mm (W) x 650mm (D)
Flowrate & Throwrange	40LPM, 20M @ 5 bar (72 psi)	50LPM, 20M @ 5 bar (72 psi)	290LPM, 20M @ 5 bar (72 psi)

Code No.	Description
HRS059-LA-020-SV	¾" x 30m
HRS059-LA-025-SV	1" x 30m
HRS059-LA-038-SV	1½" x 30m
HRS015-LA-020-SV	¾" x 30m on trolley
HRS015-LA-025-SV	1" x 30m on trolley
HRS015-LA-038-SV	1½" x 30m on trolley

CABINET WITH CONTINUOUS FLOW HOSE REEL



- Available with 34", 1", 114" & 11/2" with 15m to 50m hoses.
- Detachable rewinding handle
- Material: Aluminum Alloy / Mild Steel Optional: Trolley unit and Cabinet
- Application Area: Industrial Plant and wash down stations

Code No.	Description
HRS115-MS-025-RD	Cabinet for ¾" & 1" size
HRS115-MS-038-RD	Cabinet for 1½" size

WASH DOWN HOSE REEL



- Suitable for mounting on wall or floor.
- Light weight and compact.
- Suitable for garden or washing application.
- Rugged construction for long lasting usage.
- Can be pick up easily.
- Complete with rewind handle.
- Flexible inlet connection hose.
- Also available in 20m.

TECHNICAL SPECIFICATION		
Capacity	3/4" x 25m hose	
Weight	12kg	
Nozzle	Jet / Spray / Off	
Material	Mild Steel	
Finishing	Epoxy Powder Coating	
Hose Material	PVC	
Dimension	520mm (L) x 410mm (W) x 520mm (H)	
Code No.	HRS114-MS-020-YW	



FIRE HYDRANT VALVE BS 5041







SPECIFICATION

Body : Copper Alloy to BS 1982 Handwheel : Grey Cast Iron to BS EN 1561 Inlet : Flanged or BSP screw thread

Outlet : Female instantaneous to BS 336 and other connections

Working Pressure: 7 bar

Manufacture and certified to BS 5041 Part 1* Nominal size : DN65 2-1/2", DN50 2". DN80 3"

















STRAIGHT THROUGH VALVE

Code No.	Inlet Size
DRS107-GM-65BSP*	Male BSP Thread 65mm
DRS107-GM-65NST	Female Screw 65mm-NST
DRS108-GM-65ANSI	ANSI 150 FF Flange 65mm
DRS108-GM-65PN16*	BS 4504 PN16 65mm
DRS108-GM-65TE	BS 10 Table E Flange 65mm
DRS108-GM-UK80AB	ANSI 150 FF Flange 80mm

RIGHT ANGLE VALVE

Code No.	Inlet Size
DRS105-GM-65BSP*	Male BSP Thread 65mm
DRS106-GM-65TE	BS 10 Table E Flange 65mm
DRS106-GM-65PN16	BS 4504 PN16 65mm
DRS106-GM-UK65AB	ANSI 150 FF Flange 65mm
DRS106-GM-UK80AB	ANSI 150 FF Flange 80mm

BIB NOSE VALVE

Code No.	Inlet Size
DRS109-GM-UK65AB	ANSI 150 FF Flange 65mm
DRS109-GM-UKPN16*	BS4504 PN16 65mm
DRS109-GM-UK65MB*	Male BSP Thread 65mm
DRS109-GM-UKTE	BS10 Table E Flange 65mm
DRS109-GM-UK80AB	ANSI 150 FF Flange 80mm

OBLIQUE VALVE

Code No.	Inlet Size
DRS097-GM-65BSP*	Male BSP Thread 65mm
DRS098-GM-65ANSI	ANSI 150 FF 65mm
DRS098-GM-65PN16*	BS 4504 PN16 Flange 65mm
DRS098-GM-80ANSI	ANSI 150 FF 80mm
DRS098-GM-65TE	BS 10 Table E Flange 65mm











FEATURES

- Suitable for inlet pressure up to 20bar
- Reduced outlet static pressure can be set from 5 to 8bar
- Outlet pressure remain constant with inlet pressure range from 7bar to 20bar
- Pressure test to 30bar
- Minimum Flowrate up to 1400L/M

PRESSURE REGULATING VALVE 'E' TYPE

Code No.	Inlet Size
WRS121-GM-65BSP*	Male BSP Thread 65mm
WRS120-GM-65TE	BS 10 Table E Flange 65mm
WRS120-GM-65ANSI	ANSI 150 Flange 65mm
WRS120-GM-65PN16*	BS 4504 PN16 65mm
WRS120-GM-80ANSI	ANSI 150 FF Flange 80mm



FIRE HYDRANT VALVE





GATE VALVE

Code No.	Inlet Size
DRS120-GM-BSPN16	BS 4504 PN16 65mm
DRS120-GM-65TE	BS 10 Table E Flange 65mm

FIRE BRIGADE VALVE

Code No.	Inlet Size
DRS110-GM-65BSPT	BSP 65mm male thread



HYDRANT VALVE INTERNATIONAL OUTLET FITTINGS

Code No.	Outlet Size
DRS100-GM-65NEN	Storz NEN 3374
DRS100-GM-AB75	Storz 75 B
DRS100-GM-65AMAC	Machino
DRS100-GM-65ABSP	BSP 65mm male thread
DRS108-GM-65BGDV	BOGDANOV (GOST) 65mm
DRS106-GM-38BGDV	Storz 52C
DRS108-GM-51BGDV	BOGDANOV (GOST) 51mm
DRS106-GM-BGDV2	BOGDANOV (GOST) 65mm



OBLIQUE STANLEY PRESSURE REGULATING VALVE

Code No.	Inlet Size
WRS117-GM-65BSP	Male BSP Thread 65mm
WRS122-GM-65N16	PN 16 Flange 65mm





AUSTRALIAN STANDARD HYDRANT VALVE AS 2419.2

Code No.	Inlet Size	Outlet Size
DRS099-LG-65MTBS	2-1/2" BSPT	BS 336 Female Outlet
DRS099-LG-80RGWM	3" Roll Groove /	2-1/2" x 5-1/5" TPI Whitworth Male,
	2-1/2" BSP Female	NSW, FBT
DRS099-LG-80RGQM	3" Roll Groove /	2-1/2" x 1/2" Male Queensland Round
	2-1/2" BSP Female	Thread.
DRS099-LG-65MTWM	2-1/2" BSP Male	2-1/2" x 5-1/5" Tpi Whitworth Male
		NSW, FBT
DRS099-LG-65MTQM	2-1/2" BSP Male	2-1/2" x 1/2" Male Queensland
		Round Thread.
DRS099-LG-80SJWM	Shoulder Joints	2-1/2" x 5-1/2" TPI Whitworth Male,
		NSW, FBT
DRS099-LG-80RGSA	3" Roll Groove /	2-1/2" x 1/2" Male SA Round Thread
	2-1/2" BSP Female	
DRS099-LG-RGBS	3" Roll Groove /	BS336 Female Outlet
	2-1/2" BSPT Female	
DRS099-LG-MTCR	2-1/2" BSPT Male	2-1/2" x 3TPI Male CFA Round
DRS099-LG-RGCR	3" Roll Groove /	2-1/2" x 3TPI Male CFA Round
	2-1/2" BSPT Female	



WET AND DRY RISER EQUIPMENT







RATIO TYPE LANDING VALVE TO BS5041

Code No.	Inlet Size	Outlet Size	Flowrate
WRS124-LG-3X1-RD	Male BSP Thread	BS 336	min
WRS124-LG-2X1-RD	80mm	Female	510L/min
WRS124-LG-3X2-RD		Tomaic	3 IUL/IIIIII















2-WAY & 4-WAY BREECHING INLET **SPECIFICATION**

Body Ductile Iron

Inlet BS Instantaneous Male Copper Alloy to BS 1982 2 Way Breeching Inlet Flanged 4" table E. BS 10
4 Way Breeching Inlet Flanged 6" table E. BS 10
2 Way Breeching Inlet Flanged 4" table D
2 Way Breeching Inlet Flanged 3" ANSI Outlet

Working Pressure: 10 Bar Testing Pressure : 20 Bar

Code No.	Description	Inlet Size	Outlet Size
DRS095-DI-BSPN16	2-way breeching inlet	BS 336 Male	Table E/PN 16
WRS115-DI-BSPN16	4-way breeching inlet	BS 336 Male	Table E/PN 16
DRS095-DI-BSPN 16	2-way breeching inlet	BS 336 Male	Table D
DRS095-GM-080AN	2-way breeching inlet	BS 336 Male	3" ANSI

GERMAN BREECHING INLET

Code No.	Description	Outlet Size	Inlet Size
DRS130-GM-STN-NA	2-way breeching inlet		Storz B75
		Thread 80mm	(89mm)



AIR RELEASE VALVE

Code No.	Inlet Connection
WRS104-GM-020-NA	20mm (3/4") BSP
WRS104-GM-025-NA	25mm (1") BSP



GERMAN LANDING VALVE

Code No.	Inlet Size	Outlet Size
WRS130-GM-90D-NA	Male BSP Thread 50mm	Storz C52 (66mm)
WRS130-LA-90D-NA	Male BSP Thread 50mm	Storz C52 (66mm)



HOSE RACK ASSEMBLY





SRI's hose rack assembly is located inside buildings at the wet or dry riser outlet. It features a rack in which hangs the layflat fire hose (30m). An automatic release mechanism allows water to flow through the hose after removal of the hose and nozzle. The rack is available in sizes of 1-1/2" and 2-1/2". There are two methods of mounting the hose rack. One is by using a wall bracket and the other is by fixing on to a right angle valve.

STANDARD FEATURES

Hose rack, layflat fire hose, coupling, nozzle, hose rack right angel valve, hose rack nipple.

Code No.	Description
WRS082-MS-038-RD	1-1/2" Hose rack
WRS084-GM-038-NA	1-1/2" Hose rack right angle valve (with UL listed)
WRS086-GM-038-NA	1-1/2" Hose rack nipple
WRS085-MS-038-RD	1-1/2" Hose rack wall mounting bracket
WRS083-GM-038-NA	1-1/2" NHT ribbed tail coupling
HYD075-16-038-WH	1-1/2" Lay flat hose 16 bar white
WRS103-GM-038-NA	1-1/2" Jet & spray & nozzle
WRS082-MS-065-RD	2-1/2" Hose rack
WRS084-GM-065-NA	2-1/2" Hose rack right angle valve
WRS086-GM-065-NA	2-1/2" Hose rack nipple
WRS085-MS-065-RD	2-1/2" Hose rack wall mounting bracket
WRS079-LA-065-NA	2-1/2" Instanteaneous ribbed tail coupling
HYD075-16-065-WH	2-1/2" Lay flat hose 16 bar white
WRS099-LA-STD-NA	2-1/2" Jet & spray nozzle

Refer to nozzle page for selection of nozzles Refer to layflat fire hose for selection of hoses

HOSE CRADLE





HOSE CRADLE

SRI hose cradle is the free swing type with 180° movement suitable for holding one length of 2- $1/2^\circ$ x 30M layflat fire hose. It is installed next to the wet or dry riser outlet.

Body	Mild Steel
Code No	WRS081-MS-065-RD

ALUMINIUM HOSE CRADLE

Body	Aluminium WRS081-LA-065-NA	
Code No		
Description	Rack hose cradle 870x120x520 LA 65mm	

CANVAS HOSE REEL



FEATURES

- · Side plates red epoxy powder finishing
- Suitable for 1-1/2", 2" & 2-1/2" layflat hose x 15m

Code No	HRS013-MS-100-RD
Drum Size	19"(483mm)
Туре	Swing Manual



FIRE HYDRANT EQUIPMENT



HYD056-CS-150-RD

HIGH PRESSURE FIRE HYDRANT

Body material : Model HYD056-CI-100-YW - Cast Iron to BS 1561 Model HYD056-CS-150-RD - Carbon Steel

Test pressure : 30 bar (435 psi) Working pressure : 20 bar (300 psi)

Outlet pressure setting: 7 bar (101 psi) at static flow

Finishing : Red & Yellow

Code No.	Outlet	Inlet
HYD056-CI-100-YW	2 x 2-1/2" Pressure Regulating Control Valve with Female BS Instantaneous Outlet	4" Table E BS 10 Flange
HYD056-CS-150-RD	4 x 2-1/2" Pressure Regulating Control Valve with Female BS Instantaneous Outlet	6" Table E BS 10 Flange



HYD060-CI-100-YW

2 WAY FIRE HYDRANT

Body material : Cast Iron to BS 1561
Outlet : Copper alloy BS 1982
Test pressure : 20 bar (300 psi)
Working pressure : 15 bar (217 psi)
Finishing : Red & Yellow

Model HYD059-CI-100-YW can be fitted with an underground 4" gate valve with spindle cap (sluice valve) and operated by using a hydrant key and bar (HYD066-CI-030-BK / HYD066-LA-030-NA)

Code No.	Outlet	Inlet
HYD059-CI-100-RD	2 x (2-1/2") Male Thread NST/BSP	4" Table E BS 10 Flange
HYD060-CI-100-YW	2 x 2-1/2" Control Valve with Female BS Instantaneous Outlet	4" Table E BS 10 Flange
HYD060-CI-100-RD	2 x 2-1/2" Control Valve with Female BS Instantaneous Outlet	4" Table E BS 10 Flange



FIRE HYDRANT EQUIPMENT



3 WAY FIRE HYDRANT

Body material : Cast Iron to BS 1561 Outlet : Copper alloy BS 1982 Test pressure : 20 bar (300 psi) Working pressure : 15 bar (217 psi)

Finishing : Red

Model HYD061-CI-150-RD can be fitted with an underground 6" gate valve with spindle cap (sluice valve) and operated by using a hydrant key and bar (HYD066-CI-030-BK / HYD066-LA-030-NA)

Code No.	Outlet	Inlet
HYD061-CI-150-RD	2 x (2-1/2") Male Thread 1 x 4" Male Thread	6" Table E BS 10 Flange
HYD055-CI-150-RD	2 x 2-1/2" Control Valve with Female BS Instantaneous Outlet 1 x 4" Male Thread	





INTERNAL VALVE FIRE HYDRANT



This hydrant is operated by using a hydrant wrench to turn the operating mechanism at the top of the hydrant which will open the valve seat It is available in two sizes 4" and 6".

SPECIFICATION

Body : Cast Iron
Valve seat : Nylon
Valve seat ring : Bronze
Test Pressure : 20 Bar (300 psi)
Working Pressure : 10 Bar (145 psi)

Code No.	Outlet	Inlet
HYD086-CI-100-RD	2 x (2 - 1/2") male thread, 1 x (4") male thread	4" PN16 BS 4504
HYD087-CI-100-RD	2 x (2 - 1/2") control valve with female BS instantaneous outlet, 1 x (4") male thread	4" PN16 BS 4504
HYD088-CI-100-RD	2 x (2 - 1/2") control valve with female BS instantaneous outlet, 1 x (4") monitor unit	4" PN16 BS 4504
HYD086-CI-150-RD	2 x (2 - 1/2") male thread, 1 x (4") male thread	6" ANSI 150RF
HYD087-CI-150-RD	2 x (2 - 1/2") control valve with female BS instantaneous outlet, 1 x (4") male thread	6" ANSI 150RF

Refer to landing valve section for type of control valves Extension pipe available upon request

TRAFFIC IMPACT HYDRANT

The main valve will remain tightly closed even if the hydrant is accidentally damaged by traffic impact.

Code No.	Outlet	Inlet
	2 x (2 - 1/2") control valve with female BS instantaneous outlet, 1 x (4") male thread	6" ANSI 150

INDICATOR POST WITH GATE VALVE



The Indicator Post with gate valve provides a means for operating a buried or otherwise inaccessible gate valve to controlled flow of water in buried pipe. A wrench is provided to fit on top of the unit for turning the gate valve open and shuf

Indicator Post readily and clearly indicates whether the gate valve buried is open or shut. It is suitable for gate valves from 4" up to 12".

The Indicator Post is manufactured to suit various buried depth, it is also easily adjusted in the field for exact depth without disassembly. It is mounted on top of the gate valve with flange for support.

Material of construction: Cast Iron

Code No.	Gate Valve Size
HYD090-DI-100-RD	4" (100mm)
HYD090-DI-150-RD	6" (150mm)
HYD090-DI-200-RD	8" (200mm)
HYD090-DI-250-RD	10" (250mm)
HYD090-DI-300-RD	12" (300mm)



HYDRANT EQUIPMENT



LINDERGROUND HYDRANT RS 750

UNDERGROUND THE DIVERNI DO 130			
SPECIFICATION			
Grey Cast Iron to BS 1561			
or (Ductile iron) BS 2789			
Copper Alloy to BS 1982			
Round thread or V thread			
Universal Flange			
PN16 & Table E			
24 Bar (350 psi)			
16 Bar (232 psi)			
Black or Blue			
HYD058-CI-080-BK			



DUCK FOOT BEND

SPECIFICATION	
Body	Grey Cast Iron to
	BS 1452
Flanged Inlet & Outlet	4" BS 10 Table E Flange
Code No	HYD070-CI-100-BK
	HYD070-DI-100-BK



CAST IRON HYDRANT CHAMBER

CDECIFICATION	
SPECIFICATION	
Material	Spheroidal Graphite Cast
	Iron (SG) BS 2789
Loading Capacity	5 tonnes
Opening dimension	445mm x 280mm
Bedding dimension	580mm x 415mm
Code No	HYD072-CI-STD-NA



CONCRETE HYDRANT CHAMBER

SPECIFICATION	
Body	Concrete
Cover	Mild Steel
Opening dimension	445mm x 330mm
Bedding dimension	560mm x 495mm
Code No	HYD072-MS-STD-NA

LAYFLAT FIRE HOSE



- **SRI FIRE HOSE, TYPE 1** Internal rubber lining combined with closely woven polyester fibre.
- Direct vulcanisation, high adhesion between jacket and lining.
- Standard length: 30m
- Available colour: Red or White
- Manufactured to BS 6391

WORKING PRESSURE 10 BAR (145 PSI)/BURST PRESSURE 30 BAR (435 PSI)		
Code No.	Size	Colour
HYD075-10-065-WH	2-1/2"(65mm)	White
HYD075-10-065-1W	21/2"(65mm) C/W Coupling	White
HYD075-10-050-WH	2" (50mm)	White
HYD075-10-045-WH	1 - 3/4"(45mm)	White
HYD075-10-038-WH	1 - 1/2"(38mm)	White
HYD075-10-065-RD	2 - 1/2"(65mm)	Red
HYD075-10-050-RD	2" (50mm)	Red
HYD075-10-045-RD	1 - 3/4"(45mm)	Red
HYD075-10-038-RD	1 - 1/2"(38mm)	Red

WORKING PRESSURE 16 BAR (232 PSI)/BURST PRESSURE 48 BAR (696 PSI)		
Code No.	Size	Colour
HYD075-16-065-WH	2 - 1/2"(65mm)	White
HYD075-16-050-WH	2" (50mm)	White
HYD075-16-045-WH	1 - 3/4"(45mm)	White
HYD075-16-038-WH	1 - 1/2"(38mm)	White
HYD075-16-065-RD	2 - 1/2"(65mm)	Red
HYD075-16-050-RD	2" (50mm)	Red
HYD075-16-045-RD	1 - 3/4"(45mm)	Red
HYD075-16-038-RD	1 - 1/2"(38mm)	Red

CONNECTIONS FOR FIRE HOSE



STORZ



GOST







SRI FIRE HOSE, TYPE 3

- External and internal rubber lining, with polyester fibre reinforcement.
- Resistance to oil, acids, alkhaline and industrial chemicals.
- Resistance to heat, cold and ozone.
- Standard length: 30m
- Available colour: Red
- Manufactured to BS 6391

WORKING PRESSURE 16 BAR (232 PSI)/BURST PRESSURE 50 BAR (725 PSI)								
Code No. Size Colour								
HYD091-16-065-RD	2 - 1/2"(65mm)	Red						
HYD091-16-045-RD	1 - 3/4"(45mm)	Red						
HYD091-16-038-RD	1 - 1/2"(38mm)	Red						



MONITOR & NOZZLE



HANDLE OPERATED MONITOR

- Suitable for flows up to 1000GPM
- 2-1/2" NHT male outlet
- 360 deg. Horizontal travel
- Vertical 135 deg (90 deg. above to 45 deg.below)
- Locking device for horizontal & vertical position
- Stainless steel handle for control horizontal and vertical position
- 3" stainless steel water way
- 4" ANSI inlet flange gun metal RF

F0S007-SS-100-RD Code No.



DOUBLE WHEEL OPERATED MONITOR

- Suitable for flows up to 1000GPM
- 2-1/2" NHT male outlet
- 360 deg. Horizontal travel
- Vertical 150 deg (90 deg. above to 60 deg. below)
- Horizontal and vertical position controlled by double handwheel driven worm gear
- Material for body, gear, nozzle: Gun Metal Material for handle : Aluminium Alloy
- 4" ANSI inlet flange gun metal RF

Code No. F0S045-GM-100-RD



OSCILLATING MONITOR

- Automatic horizontal oscillation when water pass through monitor
- Oscillation angle adjustable in 15 steps from 300 deg to 120 deg
- Oscillating speed adjustable from 2 to 10 per sec
- Manual movement 360 deg horizontal
- 4" ANSI inlet flange gun metal RF
- 3" stainless steel waterway
- Nozzle and flange in gun metal
- Oscilating mechanism: Aluminium
- Cover: Mild steel

Code No.	F0S043-GM-100-NA
Code No.	F0S043-GM-100-RD



HANDLE OPERATED MONITOR

- Suitable for flows up to 1000GPM
- 2-1/2" NHT male outlet
- 360 deg. Horizontal travel
- Vertical 135 deg (90 deg. above to 45 deg. below)
- Locking device for horizontal & vertical position
- Stainless steel handle for control horizontal and vertical position
- Material construction Gun Metal
- 4" ANSI inlet flange gun metal RF

Code No. F0S047-GM-100-RD



PORTABLE MONITOR

- Suitable for flows up to 1000GPM
- 2-1/2" NHT male outlet
- Inlet: Male instantaneous or female NHT
- Carrying handle
- Handwheel driven for vertical movement 70 deg above
- 360 deg horizontal movement with twist lock
- Inlet two 2-1/2" NHT female or with BS male instantaneous
- : Stainless steel and Material for body

aluminium alloy

Material for stand · Mild steel Material for nozzle : Gun metal Material for Inlet : Gun metal

F0S044-GM-100-RD



MONITOR AIR ASPIRATING NOZZLE

- Inlet 2-1/2" NHT female for connection to monitor
- Flowrate up to 500GPM @ 7bar
- Stream pattern adjustable with lever from straight stream to fan type
- Throw range 45m @ 7bar
- Foam expansion ratio 7-10
- Available with foam inductor
- Material of construction aluminium alloy

Туре	Code No.
With Foam Inductor	F0S041-LA-100-RD
Without Foam Inductor	F0S042-LA-100-RD

MONITOR NOZZLE



WITH FOAM INDUCTOR

- Material construction Gun Metal
- Straight stream and fog pattern
- Optional chrome finish
- Foam monitor nozzle with built in foam inductor, flexible hose and pick up tube, can be fitted to existing monitor and pick up tube place in a 200L foam drum for immediate AFFF application

Code No.	Туре	Setting	Flowrate GPM at 6.8 Bar (100Psi)	Effective Reach Feet at 6.8 Bar (100Psi)
F0S002-GM-350-NA	350	SS	290	140
FUSUUZ-UNI-SSU-NA	330	30 deg. fog	350	90
F0S002-GM-500-NA	500	SS	405	130
		30 deg. fog	500	50
F0S002-GM-1000-NA	1000	SS	780	260
FUSUUZ-UIVI-1UUU-INA	1000	30 deg. fog	1000	135
F0S015-GM-500-NA	500 With	SS	475	162
FUSU15-GM-500-NA	Foam Inductor	30 deg. fog	475	80



BRANCHPIPE NOZZLES



JET NOZZLE COMPLETE WITH BRANCHPIPE

Code No.	Material	Finishing	Inlet Size	Flowrate	Throwrange
				@ 65Psi (4.4 Bar)	@ 65Psi (4.4 Bar)
WRS077-LA-STD-NA	Aluminium Alloy	Natural	Male	210L/min (12mm dia.)	16m (12mm dia.)
WRS077-GM-STD-NA	to BS 1490		Instantaneous	510L/min (19mm dia.)	22m (19mm dia.)
	Copper Alloy to		BS 336		
	BS 1982				

This nozzle is available with two orifice sizes, 12mm and 19mm. Application: Hydrant system, wet or dry riser system



DIFFUSER NOZZLE 500 (JET/SPRAY)

Code No.	Туре	Material	Finishing	Inlet Size	Flowrate	Throwrange
					@ 65Psi (4.4 Bar)	@ 65Psi (4.4 Bar)
WRS099-LA-STD-NA	Standard	Aluminium Alloy		Male		
WRS101-LA-STD-NA	With branchpipe	to BS 1490	Natural	Instantaneous	500L/min (JET)	26m (JET)
WRS099-GM-STD-NA	Standard	Copper Alloy		BS 336	590L/min (SPRAY)	15m (SPRAY)
WRS101-GM-STD-NA	With branchpipe	to BS 1982				
WRS106-GM-52C-NA	Storz inlet	10 00 1302		Storz DIN 52C		



DIFFUSER NOZZLE 800 (JET/SPRAY)

Code No.	Туре	Material	Finishing	Inlet Size	Flowrate	Throwrange
					@ 65Psi (4.4 Bar)	@ 65Psi (4.4 Bar)
WRS100-LA-065-NA	Standard	Aluminium Alloy				
WRS102-LA-065-NA	With branchpipe	to BS 1490	Natural	Male Instantaneous	800L/min (JET) 880L/min (SPRAY)	35m (JET) 28m (SPRAY)
WRS100-LA-065-HL	With pistol grip	10 03 1490	Ivaluiai			
WRS100-GM-065-NA	Standard	Copper Alloy		BS 336		
WRS102-GM-065-NA	With branchpipe	to BS 1982				
WRS100-GM-065-HL	With pistol grip	10 00 1302				



JET/SPRAY NOZZLE WITH CONTROL VALVE

Code No.	Material	Finishing	Inlet Size	Flowrate	Throwrange	
				@ 65Psi (4.4 Bar)	@ 65Psi (4.4 Bar)	
WRS078-LA-065-NA	Aluminium Alloy	Natural	Male BS Instantaneous	160L/min (JET)		
WRS078-LA-52C-NA	to BS 1490		Storz DIN 52C	140L/min (SPRAY)	14m (JET & SPRAY)	
WRS097-LA-050-NA			Male BS Instantaneous	140L/IIIII (SFRAT)		



BRANCHPIPE NOZZLES



1-1/2" JET/SPRAY NOZZLE

Code No.	Туре	Material	Finishing	Inlet Size	Flowrate	Throwrange
					@ 65Psi (4.4 Bar)	@ 65Psi (4.4 Bar)
WRS103-LA-038-NA	Standard	Aluminium Alloy	Natural	1-1/2" NST	200L/min (JET)	14m (JET)
WRS105-LA-038-NA	With pistol grip	to BS 1490	to BS 1490		280L/min (SPRAY)	8m (SPRAY)
WRS103-GM-038-NA	Standard	Copper Alloy		1-1/2" NST	310L/min (JET)	17m (JET)
		to BS 1982		Female thread	400L/min (SPRAY)	10m (SPRAY)



WATER/FOAM PISTOL GRIP NOZZLE (JET/FOG)

This nozzle provides a combination fog and straight stream flow. Flowrate and flow pattern can be change without closing the nozzle. It is available in heavy duty bronze construction and also light weight aluminium alloy construction. Flowrate can be adjusted from 150LPM to 460LPM. Nozzle can be easily open and close with the quick quarter turn handle.

This nozzle provides excellent discharge in the application of AFFF and non-protein foam.

Optional aeration foam tube (FOS011-LA-STD-NA) is available to fit on the end of the nozzle to enhance expansion of foam solution and also deliver a longer and heavier foam blanket (expansion rate 8 to 1). It is easily attach and secure to the nozzle.

Code No.	Material	Finishing	Inlet Size	Flowrate	Throwrange
				@ 65Psi (4.4 Bar)	@ 65Psi (4.4 Bar)
F0S005-LA-038-BK	Aluminium Alloy	Black	2 1/2" Male BS336	150-220-350-460 LPM	22m (JET)
F0S005-GM-038-BK	Copper Alloy	Natural	2 1/2" Male BS336	40-60-95-125 GPM	(- ,
FOS005-LA-38BGDV	Aluminium Alloy	Black	Bogdanov/GOST	150-220-350-460 LPM	14m (SPRAY)



HANDLINE NOZZLE AUTO WATER/FOAM LA 2"

This nozzle provides a combination fog and straight stream flow. Flowrate and flow pattern can be adjusted without closing the nozzle. Flowrate can be adjusted from 340LPM to 530LPM. Nozzle can be easily open and close with the quick turn handle.

This nozzle provides excellent discharge in the application of AFFF and non-protein foam.

Code No.	Material	Finishing	Inlet Size	Flow rate @ 6 Bar
F0S005-LA-050-BK	Aluminium Alloy	Natural	2" & 2 1/2 Male BSP	90-119-140-FLUSH GPM
			2 1/2" Male BS336	340-450-530-FLUSH LPM

Setting		Flow rate @ 6 Bar					
	JET	JET 1/2 Spray Full Spray					
90G / 340L	368 LPM	372 LPM	372 LPM	30 m			
119G / 450L	464 LPM	482 LPM	494 LPM	25 m			
140G / 530L	520 LPM	560 LPM	568 LPM	25 m			
FLUSH	564 LPM	620 LPM	620 LPM	15 m			



ADAPTORS AND CAPS

BS FEMALE INSTANTANEOUS X FEMALE SCREW THREAD ADAPTOR





Code No.	Nominal Size	Material
HYD068-LA-50BSPT	2" BSPT	Aluminium Alloy
HYD068-GM-50BSPT	2 0071	Copper Alloy
HYD068-LA-65BSPT	2-1/2" BSPT	Aluminium Alloy
HYD068-GM-65BSPT		Copper Alloy
HYD068-LA-65NPT	2-1/2" NPT	Aluminium Alloy
HYD068-GM-65NPT	2-1/2 INF1	Copper Alloy
HYD068-LA-5TPI75	75mm x 5TPI	Aluminium Alloy
HYD068-GM-5TPI75		Copper Alloy

BS FEMALE INSTANTANEOUS X MALE SCREW THREAD ADAPTOR

Code No.	Nominal Size	Material
MIS010-LA-50BSPT	2" BSPT	Aluminium Alloy
MIS010-GM-50BSPT	2 0371	Copper Alloy
MIS010-LA-65BSPT	2-1/2" BSPT	Aluminium Alloy
MIS010-GM-65BSPT	2-1/2 DOF1	Copper Alloy
MIS010-LA-65NPT	2-1/2" NPT	Aluminium Alloy
MIS010-GM-65NPT	2-1/2 NF1	Copper Alloy
MIS010-LA-5TPI75	75mm x 5TPI	Aluminium Alloy
MIS010-GM-5TPI75		Copper Alloy

BS MALE INSTANTANEOUS X FEMALE SCREW THREAD ADAPTOR



Code No.	Nominal Size	Material
MIS017-LA-5TPI75	Male BS 336 x	Aluminium Alloy
MIS017-GM-5TPI75	female 75mm x 5TPI	Copper Alloy
MIS017-LA-65NPT	Male BS 336 x	Aluminium Alloy
MIS017-GM-65NPT	female 2-1/2"NPT	Copper Alloy
MIS017-LA-65BSPT	Male BS 336 x	Aluminium Alloy
MIS017-GM-65BSPT	female 2-1/2"BSPT	Copper Alloy



BS MALE INSTANTANEOUS X MALE SCREW THREAD ADAPTOR

Code No.	Nominal Size	Material
MIS116-LA-5TPI75	Male BS 336 x	Aluminium Alloy
MIS116-GM-5TPI75	Male 75mm x 5TPI	Copper Alloy
MIS116-LA-65NHT	Male BS 336 x	Aluminium Alloy
MIS116-GM-65NHT	Male 2-1/2"NHT	Copper Alloy
MIS116-LA-65BSPT	Male BS 336 x	Aluminium Alloy
MIS116-GM-65BSPT	Male 2-1/2"BSPT	Copper Alloy
MIS116-LA-50BSPT	Male BS 336 x	Aluminium Alloy
MIS116-GM-50BSPT	Male 2"BSPT	Copper Alloy





DOUBLE BS FEMALE INSTANTANEOUS ADAPTOR

Code No.	Material
HYD083-LA-065-NA	Aluminium Alloy to BS 1490
HYD083-GM-065-NA	Copper Allov to BS 1982



DOUBLE BS MALE INSTANTANEOUS ADAPTOR

Code No.	Material
MIS008-LA-065-NA	Aluminium Alloy
MIS008-GM-065-NA	Copper Alloy



100MM MALE SCREW THREAD X BS FEMALE INSTANTANEOUS ADAPTOR

Code No.	Material
MIS221-LA-100-NA	Aluminium Alloy
MIS221-GM-100-NA	Copper Alloy



Ø 100MM FEMALE SCREW THREAD X BS MALE INSTANTANEOUS

Code No.	Material
MIS222-LA-100-NA	Aluminium Alloy
MIS222-GM-100-NA	Conner Alloy



BS INSTANTANEOUS MALE BLANK CAP

Code No.	Material
MIS001-LA-065-NA	Aluminium Alloy
MIS001-GM-065-NA	Copper Alloy
HYC087-PS-BK	Plastic



BS INSTANTANEOUS FEMALE BLANK CAP

Code No.	Material
MIS002-LA-065-NA	Aluminium Alloy
MIS002-GM-065-NA	Copper Alloy



100MM FEMALE SCREW THREAD BLANK CAP

Code No.	Material
MIS003-LA-100-NA	Aluminium Alloy
MIS003-GM-100-NA	Copper Alloy



65MM INSTANTANEOUS MALE PRESSURE TEST CAP C/W GAUGE

Code No.	Material
MIS013-LA-065-NA	Aluminium Alloy
MIS013-GM-065-NA	Copper Alloy

Note: When ordering adaptor, type of thread (NPT, NST or BSP) and diameter (1-1/2", 2", 2-1/2") must be specified.



ADAPTORS AND CAPS





Code No.	Description	Dimension A (mm)	Material
MIS009-LA-F50C52	Storz C 52 x 2" BSP female	66	Aluminium Alloy
MIS009-GM-F50C52	Storz C 52 x 2" BSP female	66	Copper Alloy
MIS009-LA-F65NEN	Storz NEN 3374 x 2-1/2" BSP female	81	Aluminium Alloy
MIS009-GM-F65NEN	Storz NEN 3374 x 2-1/2" BSP female	81	Copper Alloy
MIS009-LA-F65B75	Storz B 75 x 2-1/2" BSP female	89	Aluminium Alloy
MIS009-GM-F65B75	Storz B 75 x 2-1/2" BSP female	89	Copper Alloy
HYC626-LA-C52-NA	Storz C 52 Blank Cap	66	Aluminium Alloy



FRENCH CONNECTION ADAPTOR AND CAP (DSP)

Code No.	Description	Dimension A (mm)	Material
MIS072-LA-038DSP	DSP Adaptor x 38mm BSP	55	Aluminium Alloy
MIS073-LA-038DSP	DSP Cap	55	Aluminium Alloy

DELIVERY HOSE COUPLING






Code No.	Nominal Size	Material
WRS053-GM-038-NA	1-1/2" (38mm)	Brass
WRS053-GM-065-NA	2 1/2" (65mm)	Brass




MACHINO COUPLING

Code No.	Nominal Size	Material
MIS051-LA-038-NA	1-1/2" (38mm)	Aluminium Alloy
MIS051-GM-065-NA	2 1/2" (65mm)	Copper Alloy



INSTANTANEOUS COUPLING





BS336 COUPLING

Code No.	Nominal Size	Material
WRS079-LA-038-NA	1-1/2" (38mm)	Aluminium Alloy
WRS079-LA-045-NA	1-3/4" (45mm)	Aluminium Alloy
WRS079-LA-050-NA	2" (50mm)	Aluminium Alloy
WRS079-LA-065-NA	2-1/2" (65mm)	Aluminium Alloy
WRS079-GM-038-NA	1-1/2" (38mm)	Copper Alloy
WRS079-GM-045-NA	1-3/4" (45mm)	Copper Alloy
WRS079-GM-050-NA	2" (50mm)	Copper Alloy
WRS079-GM-065-NA	2-1/2" (65mm)	Copper Alloy



FRENCH GUILLEMIN COUPLING

0	Code No.	Nominal Size	Material
N	MIS057-LA-065-NA	2-1/2" (65mm)	Aluminium Alloy



RUSSIAN GOST COUPLING

Code No.	Nominal Size	Material
MIS056-LA-065-NA	2-1/2" (65mm)	Aluminium Alloy
MIS056-GM-065-NA	2-1/2" (65mm)	Copper Alloy





Code No.	Description	Material
MIS037-LA-050C52	Storz C 52, 2" hose	Aluminium Alloy
MIS037-GM-050C52	Storz C 52, 2" hose	Copper Alloy
MIS037-LA-038C52	Storz C 52, 1-1/2" hose	Aluminium Alloy
MIS037-GM-038C52	Storz C 52, 1-1/2" hose	Copper Alloy
MIS037-LA-065NEN	Storz NEN 3374 2-1/2" hose	Aluminium Alloy
MIS037-GM-065NEN	Storz NEN 3374 2-1/2" hose	Copper Alloy
MIS037-LA-065B75	Storz B 75, 2-1/2" hose	Aluminium Alloy
MIS037-GM-065B75	Storz B 75, 2-1/2" hose	Copper Alloy



AMERICAN COUPLING

Code No.	Nominal Size	Material
WRS083-GM-038-AS	1-1/2"(38mm)	Copper Alloy
WRS083-GM-NST-AS	2-1/2"(65mm)	Copper Alloy



MISCELLANEOUS



HOSE BINDING MACHINE

Material : Body - Aluminium Alloy or Cast Iron Jaw chuck - Copper Alloy

Capacity : Up to ø100mm hose

Process time : Approximately 20mins per

length of hose

Code No MIS229-MS-STD-NA



METAL SUCTION STRAINER

Code No.	Material
MIS215-GM-100-NA	Copper Alloy
MIS215-LA-100-NA	Aluminium Alloy

Connection: ø100mm round thread



L.A HAND OPERATED ALARM BELL SPECIFICATION

Material : Aluminium Alloy Sound Level at 1m : 105 dB

Code No MIS212-LA-STD-RD



BASKET SUCTION STRAINER

Code No.	Material
MIS214-XX-100-NA	Cane
MIS214-PS-100-NA	Plastic



APPLICATOR SPECIFICATION

Diameter : 25.0mm I/D
Protector : Rubber
Material of nozzle : Aluminium Alloy

Outlet pattern : Spray Length adjustable from : 1800-3060mm

Code No FEX158-LA-025-BK



SUCTION HOSE COUPLING

Code No.	Material
MIS217-LA-100-NA	Aluminium Alloy
MIS217-GM-100-NA	Copper Alloy

Hose connection: ø100mm ribbed tail to BS 336



FIRE BLANKET

Material of blanket : Woven Fibre Glass

Other sizes available upon request Application : Kitchen

	Code No.	Material
	MIS254-FG-STD-RD	Blanket c/w PVC pouch 4ft x 4ft red
	MIS255-FG-STD-RD	Blanket c/w PVC rigid cont 4ft x 4ft red
	MIS255_FG_6Y6_RD	Blanket c/w PVC rigid cont 6ft x 6ft red



SUCTION HOSE COUPLING WRENCH

Material : Galvanised mild steel

Code No MIS213-MS-100-BK



HOSE BRIDGE

Material : Aluminium Alloy Capacity : Up to 65mm hose

Code No MIS245-LA-065-NA



SUCTION HOSE

Material : PVC with nylon reinforcement

Length(std) : 2.4m (standard)
Optional length available upon request
Diameter : ø100mm

Code No MIS269-PS-100-NA



CURTAIN NOZZLE

Material : Copper Alloy Finishing : Natural Inlet : Male BSP

Code No MIS256-GM-065-NA MIS256-LA-065-RD



DUCT HOUSING

Material : Aluminium Alloy

Code No FAS199-LA-STD-RD



COUPLING OPENER

Material : M.S Galvanised Finishing : Chrome

Code No MISO48-MS-100-CH



SUCTION HOSE STAND

Material : M.S Galvanised Adjustable height

Finishing : Rec

Code No MIS268-MS-STD-RD



FOAM STATION CABINET



This hose reel station is complete with 1-1/2" \times 30M rigid hose, 225L AFFF foam, stainless steel foam concentrate storage tank, 95GPM foam inductor and nozzle. A bypass loop is provided for water or foam discharge.

STANDARD FEATURES

Inlet connection : 1-1/2" ANSI 125 RF flange

Hose reel construction : Aluminium or Hot Dip Galvanised Mild Steel

Tank Construction : Stainless Steel

Cabinet Construction : Mild steel or Stainless Steel (upon request)

- · Water/foam pistol grip nozzle
- Non-ferrous piping and fittings
- · 225L AFFF foam and concentrate
- 1-1/2" control valve
- · Stainless steel pickup tube
- Ø200mm opening hole for foam concentrate filling
- Adjustable foam concentrate 3% to 6%

APPLICATION:

Protection of oil storage installation loading stations, paint and solvent stores.

Code No FOS089-MS-STD-RD



STANDARD FEATURES

- 2 nos (2-1/2") 65mm x 30m fire hose (Type 1) with Aluminium Alloy BS coupling.
- 140 L AFFF foam in fibre glass tank.
- · 2" Gate valve
- Low expansion foam branchpipe 225LPM
- · Stainless steel pickup tube
- · Ø200mm opening hole for foam concentrate filling
- 225LPM foam inductor adjustable 3% to 6% foam concentrate
- Inlet connection: 2" BSP Male thread

TECHNICAL SPECIFICATION

Dimension : 1500.0mm x 1100.0mm x 500.0mm

Material : Mild steel for cabinet

Thickness : 1.5mm Installation : Floor Mounted

Capacity : 140 litre foam with Inductor with 2 - 1/2" x 30m hose

Type 1 (2 lengths) and Foam branchpipe

Paint Finish : Epoxy Powder Red

Code No FOS087-MS-STD-RD



FOAM BRANCHPIPE AND FOAM INDUCTOR



FOAM INDUCTOR

- Foam concentrate is drawn through a pick up tube at a preset foam concentrate amount and is added into the water stream.
- · Available with two flowrates
- · Body material: Aluminium Alloy and Gun Metal
- · Filters: Stainless Steel
- Foam concentrate rate adjustable foam 1% to 6%. Flexible foam concentrate suction hose
- Inlet and outlet connection BS 336 Instantaneous

Code No.	Flowrate @ 101 Psi (7 Bar)
F0S004-LA-225-YW	225 LPM
F0S004-LA-450-YW	450 LPM
F0S004-GM-225-YW	225 LPM
F0S004-GM-450-YW	450 LPM

MEDIUM EXPANSION FOAM BRANCHPIPE

- · Material: Stainless Steel
- · Suitable for AFFF, protein and EP foam
- Available with two flowrates
- Expansion ratio: 50
- Inlet: BS 336 Instantaneous male

Code No.	Flowrate @ 101 Psi (7 Bar)	Throw Range @ 101 Psi (7 Bar)
F0S010-SS-225-NA	225 LPM @ (7 Bar)	3 to 8m
F0S010-SS-450-NA	450 LPM @ (7 Bar)	4 to 11m

LOW EXPANSION FOAM BRANCHPIPE

- · Material: Aluminium Alloy
- Suitable for AFFF, protein and AR foam
- Available with two flowrates
- Expansion ratio: 7-8
 - Inlet: BS 336 Instantaneous male
- · Foam branchpipe is available with integral foam inductor and pick up tube

Code No.	Flowrate @ 101 Psi (7 Bar)	Throw Range
F0S003-LA-225-YW	225 LPM	18 to 22m
F0S003-LA-450-YW	450 LPM	20 to 25m
F0S003-LA-900-YW	900 LPM	30 to 40m
With Integral Foam Inductor		
F0S008-LA-225-YW	225 LPM	18 to 22m
F0S008-LA-450-YW	450 LPM	20 to 25m
F0S008-LA-900-YW	900 LPM	30 to 40m

FOAM LINE PROPORTIONER



- Water flowing through foam line proportioner creates a vacuum which draw foam concentrate into the unit to mix with the flowing water.
- Suitable for fixed foam system
- Low cost foam proportioning system
- · Connect foam suction inlet to foam storage tank
- Material: Gun Metal
- Inlet 2-1/2" BSP, Outlet 2-1/2" BSP
- · Suitable for foam spray system and foam hydrant station
- Available with 3% or 6% foam concentration proportioning

Code No.	Flowrate @ 101 Psi (7 Bar)
F0S040-GM-380-RD	380 LPM
F0S040-GM-570-RD	570 LPM
F0S040-GM-760-RD	760 LPM
F0S040-GM-950-RD	950 LPM
F0S040-GM-1140-RD	1140 LPM
F0S040-GM-1893-RD	1893 LPM



STANDPIPE AND HYDRANT KEY & BAR



DOUBLE OUTLET STANDPIPE

SPECIFICATION

Standpipe shaft : Aluminium alloy to BS 1474 Standpipe base & Head : Aluminium Alloy to BS 1490 Copper Alloy to BS 1982 : Aluminium Alloy or Copper Alloy

Code No	HYD064-LA-065-NA
Ouc No	HYD064-GM-065-NA
	HYD064-GM-015-BK*

^{*}Anodised



SINGLE OUTLET STANDPIPE

SPECIFICATION

Standpipe shaft : Aluminium alloy to BS 1474 Standpipe base & Head: Aluminium Alloy to BS 1490

: Copper Alloy to BS 1982
HYD063-LA-065-NA is complete with Double check valve to prevent back flow

Code No	HYD062-LA-065-NA
Oode No	HYD062-GM-065-NA



EUROPEAN STANDPIPE

SPECIFICATION

Standpipe shaft : Aluminium alloy to BS 1474 Standpipe base & Head: Aluminium Alloy to BS 1490

: Copper Alloy to BS 1982

	HYD062-LA-050-EN
Code No	HYD062-LA-065-EN
	HYD064-LA-050-EN



SPECIFICATION

Length for hydrant bar can be made to order.

• Key and bar : Aluminium alloy to BS 1490 • Key Grey Cast Iron : Mild Steel

 Shaft tube • Bar : Steel

 Material : Aluminium Alloy or Grey Cast Iron

	HYD066-LA-030-NA
Code No	HYD066-CI-HG3-BK
	HYD066-CI-HG6-BK



DIVIDING & COLLECTING BREECHING









CONTROLLED DIVIDING BREECHING

Material: Aluminium Alloy or Copper Alloy

	MIS224-LA-065-NA
Code No	MIS224-GM-065-NA
Code No	MIS227-LA-065-NA
	MIS227-GM-065-NA

Note: Inlet and Outlet connection to BS 336 Instantaneous

EUROPEAN DIVIDING BREECHING

Material: Aluminium Alloy

Code No	MIS 231-LA-065-EN
Out No	MIS232-LA-065-EN

2 WAY COLLECTING INLET Material: Aluminium Alloy or Copper Alloy

Code No	MIS014-LA-100-NA
Code No	MIS014-GM-100-NA

Note: Inlet connection to BS 336 Instantaneous Outlet connection 4" Female Round Thread









COLLECTING BREECHING

Material: Aluminium Alloy or Copper Alloy

Code No	MIS225-LA-065-NA
Code No	MIS225-GM-065-NA

Note: Inlet and Outlet connection to BS 336 Instantaneous

DIVIDING BREECHING

Material: Aluminium Alloy or Copper Alloy

Code No	MIS223-LA-065-NA		
	3-GM-065-NA		

Note: Inlet and Outlet connection to BS 336 Instantaneous

FIRE DEPARTMENT CONNECTION

Material: Copper Alloy or Brass

Code No	MIS271-GM-100-NA



PORTABLE DRY POWDER FIRE EXTINGUISHER MS1539





Propellant	STORED PRESSURED TYPE (NITROGEN)				
Code No.	FEX132-MS-010-RD	FEX132-MS-020-RD	FEX132-MS-040-RD	FEX132-MS-060-RD	FEX132-MS-090-RD
Capacity, Kg	1.0	2.0	4.0	6.0	9.0
Working Pressure,	10 (171)			.,	•
Bar (Psi)	12 (174)	14 (203)			
Test pressure, Bar (Psi)			25 (362.5)		
Discharge time, sec	6-10	8-12	12-16	21-25	25-35
Overall height, mm	340.0	400.0	475.0		560.0
Cylinder diameter, mm	84.5	109.5	157.0		176.0
Overall weight, Kg	1.8	3.3	7.8	9.3	12.7
Body material	Cold Roll Steel				
Standard	Manufactured and approved to MS1539 Part 1				
Paint finish	Red				
Fire Rating	5A 21B	13A 55B	13A 70B	27A 144B	27A 144B
Carton box size, mm	110x125x345	130165x415	185x20	05x490	205x205x570
Type of extinguishant	shant ABC Powder				
Type of fire	A, B, C, E				

PORTABLE CARBON DIOXIDE FIRE EXTINGUISHER MS1539



Selection and installation should be according to MS1539 Part 3.

Inspection and maintenance should be carried out according to MS1539 Part 4.

Body	FEX139-CS-020-RD	FEX139-CS-050-RD	
Material	Carbon Steel		
Capacity, kg	2.0	5.0	
Working pressure, Bar	70 Bar	at 27°C	
Overall height, mm	530	770	
Overall diameter, mm	113	140	
Cylinder test pressure, Bar	25	50	
Discharge time, sec	8-12	9-12	
Standard	Manufactured and approved to MS1539 Part		
Full weight, Kg	7.7	17.5	
Paint finish	Ro	ed	
Fire Rating	21B	55B	
Temperature range	-20°C to 60°C		
Discharge range	3 meter		
Carton size	180x195x665 230x230x71		
Operating head	Brass		
Type of extinguishant	Carbon Dioxide		
Class of Fire	B,E		



D FIRE EXTINGUISHER





Magnesium, potassium, sodium titanium, alkyllithiums, Grignards, and diethylzinc are extremely combustible and must be used with caution and appropriate safety measures. These chemicals react violently with water, air and other chemicals and cause class D fires which burn at high temperatures. At such, typical fire extinguishers are not sufficient for this type of fire.

D Fire Extinguishers contain sodium chloride or graphite metal-based powder. When discharge on a fire, the heat causes the powder to cake and form a crust which excludes air and dissipates the heat.

TECHNICAL SPECIFICATION			
Capacity 12kg			
Operating Temperature	-20°C to 60°C		
Operating Pressure	14 Bar		
Height	605mm		
Full Weight	19kg		
Test Pressure	25 Bar		
Code No.	FEX115-MS-120-DF		

POWDER TYPE FIRE EXTINGUISHER WITH EXTERNAL GAS CARTRIDGE











TECHNICAL SPECIFICATION			
Capacity	12kg		
Operating Temperature	-30°C to 60°C		
Operating Pressure	14 Bar		
Height	635mm		
Full Weight	21kg		
Test Pressure	25 Bar		
Discharge Time (S)	15 secs		
Range of Throw (approx)	6 - 7 M		
Cartridge Capacity	CO2 350g		
Code No.	FEX120-MS-120-ET		

CLAMPING UNIT



This manual clamping machine is adjustable for all sizes of fire extinguisher. Fire extinguisher can be secure firmly when opening or tightening valve on the cylinder.

AUTOMATIC POWDER FIRE EXTINGUISHER



Application area : Storage of flammable liquid

Actuation temperature : 68°C Working pressure : 14 bar

Installation : Mounting at ceiling height

Test pressure : 25 bar Material : Cold roll steel

Type of agent : Ammonium Phosphate ABC

Code No.	Size	Diameter (mm)	Height (mm)
FEX215-MS-060-RD	6kg	300	300
FEX215-MS-120-RD	12kg	340	360



CARBON DIOXIDE FIRE EXTINGUISHER ON TROLLEY



Carbon dioxide fire extinguisher on trolley is made of seamless Manganese steel to withstand high storage pressure. It is effective on class B and class C fires and electrically non conductive.

Carbon dioxide fire extinguisher is used throughout the industry as a protection against industrial fires involving dangerous chemical and gas. Carbon dioxide does not deteriorate with storage or freeze in the container. Carbon dioxide disperses without leaving any contamination or corrosive residue and will not damage valuable equipment

	FEX079-CS-450-RD	FEX079-CS-320-RD	
Capacity, Kg	45	32	
Working pressure, Bar	70	70	
Cylinder test pressure, Bar	250	250	
Approx. time of discharge, sec	75	60	
Discharge hose (diameter/length)	1/2"Ø x 6m	1/2"Ø x 6m	
Overall height, mm	1600	1420	
Overall width, mm	2000	2000	
Overall depth, mm	1170	1170	
Full weight, Kg (lb)	150 (330)	112 (246)	
Material of cylinder	Manganese Steel BS 5045 Part 1		
Paint Finish	Grey or Red		
Class of Fire	B, E		



	FEX080-CS-100-RD*	FEX080-CS-200-RD*	FEX163-CS-150-DD
Capacity, Kg	10	20	15 X 2 PCS
Working pressure, Bar	70	70	70
Cylinder test pressure, Bar	250	250	250
Discharge hose (diameter/length)	1/2"Ø x 6m	1/2"Ø x 6m	1/2"Ø x 6m
Overall height, mm (approx.)	-	-	± 1050
Overall width, mm (approx.)	-	-	± 490
Overall depth, mm (approx.)	-	-	± 360
Material of cylinder	Chromium Molybdenum Mangar		Manganese Steel
Paint Finish	Red		
Class of Fire	B, E		

Optional: Other sizes of CO2 cylinder available upon request.









*Pending certification design and size may vary



Powder Fire Extinguisher On Trolley EN 1866







BRITISH STANDARDS INSTITUTE



- SRIABC dry chemical powder fire extinguisher on trolley is effective for use on class A, B & C fire and it is ideal for multi-risk fire.
- Trolley unit can be operated by one person and suitable for areas with high risk fire such as industrial facilities.

STORE PRESSURE TYPE			CARTRIDGE TYPE	
CODE NO.	FEX220-MS-250-EN	FEX221-MS-500-EN	FEX225-MS-250-EN	FEX222-MS-500-EN
CAPACITY	25kg	50kg	25kg	50kg
PROPELLANT	Nitrogen	Nitrogen	0.28kg Nitrogen Catridge	0.86kg Nitrogen Catridge
FIRE RATING	A II B C	AIIBC	A II B C	A II B C
OPERATING TEMPERATURE	-30°C to 60°C	-30°C to 60°C	-30°C to 60°C	-30°C to 60°C
OPERATING PRESSURE	14bar	14bar	14bar	14bar
TEST PRESSURE	25bar	25bar	25bar	25bar
APPROX. FULL WEIGHT	55kg	95kg	60kg	106kg
APPROX. SIZE (WxLxH mm)	460x550x940	560x700x1020	460x550x940	560x750x1026
APPROX. DISCHARGE TIME	18-25 secs	33-40 secs	16-24 secs	43-57 secs
APPROX. THROW RANGE	10m	10m	10m	10m

Optional: Other capacity are available upon request.



Foam Fire Extinguisher On Trolley EN 1866















- AFFF foam is suitable for class A and B fire and highly effective for flammable liquid fire.
- Trolley unit can be operated by one person and suitable for areas with high risk fire such as industrial facilities.

	STORE PRESSURE TYPE				
CODE NO.	FEX303-SS-450-EN	FEX304-SS-135-EN			
CAPACITY	45L	135L			
PROPELLANT	Nitrogen	Nitrogen			
FIRE RATING	A IV B C	A IV B C			
OPERATING TEMPERATURE	+5°C to 60°C +5°C to 6				
OPERATING PRESSURE	14bar 14bar				
TEST PRESSURE	25bar	25bar			
APPROX. FULL WEIGHT	90kg	205kg			
APPROX. SIZE (WxLxH mm)	xH mm) 560 x 700 x 1020 650 x 830 x				
APPROX. DISCHARGE TIME	DX. DISCHARGE TIME 165-185 secs 16-17 mi				
APPROX. THROW RANGE	E 12m 12m				

Optional: Other capacity are available upon request.



	CARTRIDGE TYPE			
CODE NO.	FEX305-SS-450-EN	FEX306-SS-135-EN		
CAPACITY	45L	135L		
PROPELLANT	0.6kg CO2 Cartridge	0.6kg C02 Cartridge		
FIRE RATING	A IV B C	A IV B C		
OPERATING TEMPERATURE	+5°C to 60°C	+5°C to 60°C		
TEST PRESSURE	25bar	25bar		
APPROX. FULL WEIGHT	90kg	210kg		
APPROX. SIZE (WxLxH mm)	IZE (WxLxH mm) 560 x 700 x 1020 650 x 900 x			
APPROX. DISCHARGE TIME	180-200 secs	14-15 mins		
APPROX. THROW RANGE	12m	12m		

Optional: Other capacity are available upon request.



FOAM HOSE REEL STATION



This hose reel station is complete with 1-1/2" x 30M rigid hose, 120L AFFF foam, stainless steel foam concentrate storage tank, 95GPM foam inductor and nozzle. A bypass loop is provided for water or foam discharge.

STANDARD FEATURES

Inlet connection : 1-1/2" ANSI 125 RF flange

Hose reel construction : Aluminium or Hot Dip Galvanised Mild Steel

Tank Construction : Stainless Steel

Water/foam pistol grip nozzle

- Non-ferrous piping and fittings
- · 120L AFFF foam and concentrate
- 1-1/2" control valve
- · Stainless steel pickup tube
- · Ø200mm opening hole for foam concentrate filling
- Adjustable foam concentrate 3% to 6%

APPLICATION:

Protection of oil storage installation loading stations, paint and solvent stores.

Code No FOSO70-SS-STD-RD)-RD
--------------------------	------

MOBILE FOAM FIRE EXTINGUISHER ON TROLLEY



The foam liquid extinguisher on trolley is highly manoeuvrable and it is suitable for outbreaks of fire that cannot be dealt with by using portable extinguishers. It is effective on flammable liquid fire. This is a self-contained foam production unit which only requires connection to suitable water supply (minimum water supply required is 180 LPM at 5 bar).

STANDARD FEATURES

- 2 x 15m 1-3/4" (45mm) fire hose with Aluminium BS Coupling
- 225 LPM Foam Inductor with pickup tube
- 225 LPM Low Expansion branchpipe
- Control valve (2" ball valve)
- 120L AFFF, foam concentrate and fibre glass tank on trolley

APPLICATION:

Protection of oil storage installation loading stations, paint and solvent stores.

Code No	FEX161-F	FEX161-FG-120-YW							
PERFORMANCE DATA FOR FEX161-FG-120-YW									
Input Pressure at Inductor	Total Water Flow	Foam Produced	Approximate running time (min.) Inductor setting		Foam Throw from Branchpipe				
Bar	Litre/Min.	Litre/Min.	3%	6%	m				
5	180	1800	22	11	14				
6	197	1970	20	10					
7	213	2130	18	9	17				
8	228	2280	17	8.5					
10	255	2550	16	8	20				

PORTABLE FOAM INDUCTOR



Capacity: 20litreInlet: 1" BSP Male



EN3 Water & Foam Type Fire Extinguisher















- EN3 approved.
- Foam type is suitable for Class A & B. Water type is suitable for Class A. Protective plastic lining.

- Colour coded for instant recognition.
- High quality and good value.

		TECH	INICAL SPECIFICATION			
EXTINGUISHER TYPE	6L	2L	9L	9L	9L	9L
	FOAM	FOAM*	FOAM	WATER	FOAM	WATER
	S	TORE PRESSURE TYPE	(NITROGEN PROPELLEN	T)	CO2 CAF	TRIDGE
MODEL NO.	FEX102	FEX116	FEX103	FEX101	FEX112	FEX111
FIRE RATING	13A, 144B	5A, 34B	21A, 183B	13A	13A, 183B	13A
OPERATING TEMPERATURE			5°C to	0°C		
OPERATING PRESSURE			12	Bar		
TEST PRESSURE			25	Bar		
HEIGHT	555mm	400mm	625mm	625mm	630mm	630mm
FULL WEIGHT	9.2kg	4.0kg	13.5kg	13.5kg	14.2kg	14.2kg
DISCHARGE TIME	33-38 secs	10-14 secs	44-49 secs	61-65 secs	93-97 secs	88-92 secs
RANGE OF THROW (approx)	4 - 5 M	2 M	4 - 5 M	6 M	4 - 5 M	6 M
CARTON SIZE mm	190 x 210 x 565	125 x 160 x 430	200 x 200 x 646	200 x 200 x 645	200 x 200 x 645	200 x 200 x 645

^{*}Certification in progress



EN3 Powder Type Fire Extinguisher





















- EN3 approved.
- Suitable for Class A, B, C & electrical hazards.
- Ideal for industrial, commercial and domestic environment.
- High quality and good value.
- Colour coded for instant recognition.
 All units tested by electronic leak detection.
- Operated effectively at both high and low temperature.

			TECHNICAL	. SPECIFICATION				
EXTINGUISHER TYPE	1kg	2kg	4kg	6kg	9kg	6kg	9kg	12kg
		STORE PRE	SSURE TYPE (NIT	ROGEN PROPELL	ENT)		CO2 CARTRIDGE	
MODEL NO.	FEX108	FEX104	FEX105	FEX106	FEX107	FEX109	FEX110	FEX115
FIRE RATING	8A, 34B	13A, 89B	21A, 113B	34A, 233B	34A, 233B	34A, 233B	43A, 233B	55A, 233B
OPERATING TEMPERATURE		-20°C to 60°C						
OPERATING PRESSURE	12 Bar			14	Bar			
HEIGHT	335mm	400mm	490mm	490mm	555mm	490mm	570mm	605mm
FULL WEIGHT	2.0kg	3.3kg	7.1kg	9.1kg	12.8kg	10.5kg	14.2kg	19.0kg
TEST PRESSURE				25	Bar			
DISCHARGE TIME (S)	6-10 secs	8-12 secs	11-15 secs	17-21 secs	20-24 secs	17-21 secs	23-27 secs	25-32 secs
RANGE OF THROW (approx)	4 - 5 M	4 - 5 M	5 - 6 M	5 - 6 M	5 - 6 M	5 - 6 M	5 - 6 M	5 - 6 M
CARTON SIZE mm	105 x 120 x 345	125 x 160 x 430	180 x 200 x 495	180 x 200 x 495	200 x 200 x 565	180 x 210 x 495	200 x 200 x 565	200 x 200 x 645



EN3 CO2 Type Fire Extinguisher







- EN3 approved. Suitable for Class B & Electrical Hazards.
 - High quality and good value.
 - Colour coded for instant recognition.
 - Available in aluminium and light weight steel.
 Easy to use and leave no messy residue.
 Cylinder Test Pressure: 250 Bar

TECHNICAL SPECIFICATION					
EXTINGUISHER TYPE	2kg	5kg	2kg	5kg	5kg
MATERIAL	Steel	Steel	Aluminium	Aluminium	Chromium Molybdenum Steel
MODEL NO.	FEX182	FEX183	FEX180	FEX181	FEX177
FIRE RATING	34B	55B	34B	55B	89B
OPERATING TEMPERATURE	-20°C to 60°C				
OPERATING PRESSURE	70 Bar at 20°C				
CYLINDER SPECIFICATION	1997/23/EC	1997/23/EC	1997/23/EC	1997/23/EC	1997/23/EC
HEIGHT	625mm	770mm	575mm	695mm	740mm
FULL WEIGHT	8.4kg	15.8kg	6.1kg	12.0kg	14.5kg
EMPTY WEIGHT	6.4kg	10.8kg	4.1kg	7.0kg	9.5kg
DISCHARGE TIME	14 secs	15 secs	14 secs	15 secs	13 secs
RANGE OF THROW (approx)	4 - 5 M	4 - 5 M	4 - 5 M	4 - 5 M	4 - 5 M
CARTON SIZE mm	220 x 180 x 650	230 x 245 x 780	180 x 200 x 530	230 x 240 x 720	230 x 245 x 780

^{*} Pending approval.



POWDER FILLING MACHINE



Code No	FEXPRF-SRIPRF	
Weight	: 47kg	

: 700 x 460 x 1600 (H) mm Dimension Power Requirement : 230V, 50Hz, 0.8kW single phase

- Emptying and filling continuously Window at powder inlet for control of filling
- Adjustable height for 1kg to 12kg powder cylinder size
- Hopper material: Stainless steel
- Filter and hopper can be clean automatically Rubber wheel and Transportation handles
- Filling speed (approximately): 9kg 90secs, 6kg 65secs
- Suction speed: 18kg/min
- Optional filling head for mobile fire extinguisher 25kg, 50kg & 70kg
- Powder suction hose Ø 32 1.5m
- Suction pipe Ø20 800mm

SLIM LINE HOSE REEL







The Slim Line Hose Reel is designed for installation in shopping centres where shop front space is at a premium. The assembly is designed to be fixed in cavity between the walls of adjacent shops thereby occupying the minimum shop front width.

Dimension : 260mm (D) x 1700mm (Extended 2530mm) x 1980mm (H)

Installation : Floor Mounting Material for Rack : Mild Steel **Material for Reel** Mild Steel

Suitable for : 20mm or 25mm Hose Reel HRS011-MS-XXX-RD Code No



HOSE REEL CABINET





MODEL A DOUBLE COMPARTMENT HOSE REEL CABINET			
	TECHNICAL SPECIFIC	ATION	
Overall Dimension	740mm (W) x 1540mm (H) x	A (D)	
Material	Mild Steel		
Thickness	1.2mm		
Installation	Surface / Wall Mounted, Recessed		
Capacity	Manual or Automatic swing Hose Reel 3/4" or 1", & 2pcs Fire Extinguisher		
Paint Finish	Epoxy Powder Red / White, minimum 70 micron.		
Code No.	Dimension A (Depth) mm Type		
HRS007-MS-400-RD	400	Surface / Wall Mounted	
HRS007-MS-320-RD	320	Surface / Wall Mounted	

Code No.	Dimension A (Depth) mm	Туре
HRS007-MS-400-RD	400	Surface / Wall Mounted
HRS007-MS-320-RD	320	Surface / Wall Mounted
HRS007-MS-250-RD	250	Surface / Wall Mounted
HRS008-MS-400-RD	400	Recessed
HRS008-MS-320-RD	320	Recessed
HRS008-MS-250-RD	250	Recessed
HRS008-MS-400-SS*	400	Recessed
HRS008-MS-320-SS*	320	Recessed
HRS008-MS-250-SS*	250	Recessed

^{*} Door and architrave in stainless steel



DOUBLE COMP	MODEL B ARTMENT PIVOT TYP	PE HOSE REEL CABINET		
	TECHNICAL SPECIFIC	ATION		
Overall Dimension	740mm (W) x 1540mm (H) x	A (D)		
Material	Mild Steel	Mild Steel		
Thickness	1.5mm (Door), 1.2mm (Body	1.5mm (Door), 1.2mm (Body)		
Installation	Surface / Wall Mounted, Recessed			
Capacity	Manual or Automatic Fixed Type Hose Reel 3/4" or 1", & 2pcs Fire Extinguisher			
Paint Finish	Epoxy Powder Red / White, m	ninimum 70 micron.		
Code No.	Dimension A (Depth) mm	Туре		
HRS002-MS-420-WH	420	Surface / Wall Mounted (19" Drum)		
HRS002-MS-450-WH	450	Surface / Wall Mounted (22" Drum)		
HRS005-MS-420-WH	420	Recessed (19" Drum)		
HRS005-MS-450-WH	450	Recessed (22" Drum)		



HOSE REEL CABINET









SINGLE COMPARTMENT PIVOT TYPE HOSE REEL CABINET

MODEL C

TECHNICAL SPECIFICATION		
Overall Dimension	740mm (W) x 790mm (H) x A (D)	
Material	Mild Steel	
Thickness	1.2mm Body, 1.5mm Door	
Installation	Surface / Wall Mounted / Recessed	
Capacity	Manual or Automatic Hose Reel Fixed Type 3/4" or 1" Hose	
	up to 36m	
Paint Finish	Epoxy Powder Red or White, minimum 70 micron.	

Code No.	Dimension A (Depth) mm	Туре
HRS004-MS-420-WH	420	Surface / Wall Mounted (19" Drum)
HRS004-MS-450-WH	450	Surface / Wall Mounted (22" Drum)
HRS001-MS-420-WH	420	Recessed (19" Drum)
HRS001-MS-450-WH	450	Recessed (22" Drum)

MODEL D DOUBLE COMPARTMENT HOSE REEL CABINET

DOODLE COMMANDENT HOOL NELL CADITE		
TECHNICAL SPECIFICATION		
Overall Dimension	1050mm (W) x 800mm (H) x A (D)	
Material	Mild Steel	
Thickness	1.2mm	
Installation	Surface Mounted / Recessed	
Capacity	Manual or Automatic Swing Type Hose Reel	
	1" or 3/4", & 1 No Fire Extinguisher 9kg	
Paint Finish	Epoxy Powder Red, minimum 70 micron.	

Code No.	Dimension A (Depth) mm	Туре
HRS003-MS-400-RD	400	Surface / Wall Mounted
HRS003-MS-320-RD	320	Surface / Wall Mounted
HRS003-MS-250-RD	250	Surface / Wall Mounted
HRS006-MS-400-RD	400	Recessed
HRS006-MS-320-RD	320	Recessed
HRS006-MS-250-RD	250	Recessed

^{*}Door with plastic opening upon request.

MODEL E HOSE REEL CABINET

	TECHNICAL SPECIFICATION
Overall Dimension	700mm (W) x 800mm (H) x A (D)
Material	Mild Steel
Thickness	1.2mm
Installation	Surface / Wall Mounted, Recessed
Capacity	Manual or Automatic Swing Type Hose Reel (22" or 19" Drum)
	3/4" or 1"
Paint Finish	Epoxy Powder Red, minimum 70 micron.

Code No.	Dimension A (Depth) mm Type		
HRS047-MS-400-RD	400 Surface / Wall Mount		
HRS047-MS-320-RD	320	Surface / Wall Mounted	
HRS047-MS-250-RD	250	Surface / Wall Mounted	
HRS046-MS-400-RD	400	Recessed	
HRS046-MS-320-RD	320	Recessed	
HRS046-MS-250-RD	250	Recessed	

Optional: • Electrolytic Galvanised (EG) or stainless steel material available on request.



HOSE REEL CABINET ARCHITRAVE









MODEL F HOSE REEL CABINET		
TECHNICAL SPECIFICATION		
Overall Dimension Hose Reel mounting against back wall		
Material	Mild Steel	
Thickness 0.9mm		
Installation Surface / Wall Mounted		
Capacity	Capacity Swing Type Hose Reel (22"Drum) 3/4" or 1"	
Paint Finish	Epoxy Powder Red, minimum 70 micron.	

Code No.	Dimension A (Width) mm	Dimension B (Depth) mm
HRS045-MS-750-RD	750	380
HRS045-MS-800-RD	800	400

MODEL G Hose Reel & fire extinguisher cabinet architrave		
	TECHNICAL SPECIFICATION	
Overall Dimension 1090mm (W) x 840mm (H)		
Recessed Wall Opening Dimension	1050mm (W) x 800mm (H)	
Thickness	1.2mm	
Installation	Recessed	
Capacity	1 No Fire Extinguisher & 1 No Swing Hose Reel	
Paint Finish Epoxy Powder Red, minimum 70 micron.		
Code No.	Code No. Material	
HRS010-MS-MG-RD	Mild Steel	
HRS010-SS-MG-NA	NA Stainless Steel	

MODEL H HOSE REEL CABINET ARCHITRAVE		
TECHNICAL SPECIFICATION		
Overall Dimension	Overall Dimension 740mm (W) x 840mm (H)	
Recessed Wall	700mm (W) x 800mm (H)	
Opening Dimension		
Thickness	1.2mm	
Installation	Recessed	
Capacity	1 No Swing Hose Reel	
Paint Finish Epoxy Powder Red, minimum 70 micron.		
Code No.	Material	
HRS009-MS-MH-RD	Mild Steel	
HRS009-SS-MH-NA	Stainless Steel	

MODEL I CABINET DOOR MOUNTING (FIXED HOSE REEL) TECHNICAL SPECIFICATION			
Overall Dimension	770mm (W) x 770mm (H) x A	770mm (W) x 770mm (H) x A (D)	
Material	Mild Steel		
Thickness	1.5mm	1.5mm	
Capacity	Fixed Hose Reel 1" or 3/4"		
Installation	Surface / Wall Mounted, Recessed		
Paint Finish	int Finish Red Epoxy Powder, minimum 70 micron.		
Code No.	Code No. Dimension A (Depth) mm Type		

Code No.	Dimension A (Depth) mm Type	
HRS095-MS-360-RD	360 Recessed	
HRS095-MS-300-RD	300 Recessed	
HRS095-MS-250-RD	250	Recessed
HRS094-MS-360-RD	360 Surface / Wall Mour	
HRS094-MS-300-RD	300 Surface / Wall Mount	
HRS094-MS-250-RD	250 Surface / Wall Mounted	



Recessed

Recessed

Surface / Wall Mounted

Surface / Wall Mounted Surface / Wall Mounted

HOSE REEL CABINET









MODEL J CABINET (FIXED HOSE REEL)		
TECHNICAL SPECIFICATION		
Overall Dimension	740mm (W) x 1040mm (H) x A (D)	
Material	Mild Steel	
Thickness	1.2mm	
Capacity	Fixed Hose Reel 1" or 3/4"	
Installation	Surface / Wall Mounted, Recessed	
Paint Finish	Red Epoxy Powder, minimum 70 micron.	
Code No.	Dimension A (Depth) mm Type	
HRS097-MS-350-RD	350 Recessed	

255

185

350

255

185

HRS097-MS-255-RD

HRS097-MS-185-RD

HRS096-MS-350-RD

HRS096-MS-255-RD

HRS096-MS-185-RD

HRS092-MS-250-WH

MODEL K FREE STANDING CABINET		
	TECHNICAL SPECIFICATION	
Overall Dimension	700mm (W) x 1360mm (H) x A (D)	
Material	Mild Steel	
Thickness	1.2mm	
Capacity	Swing Hose Reel 1" or 3/4"	
Installation	Floor mounted	
Paint Finish	Red / White Epoxy Powder, minimum 70 micron.	
Code No.	Dimension A (Depth) mm	
HRS092-MS-400-WH	400	
HRS092-MS-320-WH	320	

250

MODEL L Free Standing Cabinet		
TECHNICAL SPECIFICATION		
Overall Dimension	750mm (W) x 1500mm (H) x 350mm (D)	
Material	Mild Steel	
Thickness	1.2mm	
Capacity	Swing Hose Reel 1" or 3/4"	
Installation	Floor mounted	
Paint Finish	Red / White Epoxy Powder, minimum 70 micron.	
Code No.	HRS093-MS-350-WH	



FOAM HOSE REEL



Foam hose reel is complete with a foam inductor used to supply mixture of foam concentrate and water. Foam solution is most effective for extinguisher fire involving flammable liquid such as petrol and solvents.

FEATURES

- Inductor for 3% or 6% AFFF concentrate
- · Flowrate 80L/m at 6bar inlet pressure
- Maximum working pressure 15bar
- Foam tank Stainless steel or Fiber glass 50L suitable for 15 mins. of operation
- Foam supply line can be close with valve for water application only
- Thickness of cabinet : Mild steel 1.2mm Dimension in mm : 740 (W) x 1200 (H) x 250 (D)
- · Nozzle setting specific to Jet function

APPLICATION

- · Petrol stations
- · Oil and solvent storage area

Code No	FOS088-MS-STD-RD
---------	------------------

SLIM LINE HOSE REEL



The Slim Line hose reel is designed for installation in shopping centres where shop front space is at a premium. It is designed to be fixed in a cavity between the walls of adjacent shops thereby occupying the minimum shop front width.

Operation: Pull hose reel out of cabinet and swing hose reel to the desire direction for withdrawal of hose.

Suitable for 3/4" and 1" swing hose reel : Mild Steel 1.5mm Material

: Recessed and wall mounted Installation

Code No.	Dimension in mm
CAB430-MS-GER-RD	300 (W) x 1200 (H) x 740 (D)
CAB431-MS-GER-RD	340 (W) x 1240 (H) x 740 (D)

Optional: Electrolytic Galvanised (EG) or stainless steel material available on request.



2 WAY AND 4 WAY BREECHING INLET CABINET





2 WAY BREECHING INLET CABINET				
	TECHNICAL SPECIFICATION			
Dimension 595mm x 395mm x 295mm				
Material	Mild Steel			
Thickness	0.9mm			
Glass	Wire Meshed Reinforcement			
Installation	Recess Mounted			
Paint Finish	Epoxy Powder Red			
Manufacture	BS 5041 Part 5			
Code No	DRS096-MS-STD-RD, DRS096-MS-EXP-RD			

4 WAY BREECHING INLET CABINET				
TECHNICAL SPECIFICATION				
Dimension	595mm x 595mm x 295mm			
Material	Mild Steel			
Thickness	0.9mm			
Glass	Wire Meshed Reinforcement			
Installation	Recess Mounted			
Paint Finish	Epoxy Powder Red			
Manufacture	BS 5041 Part 5			
Code No	WRS116-MS-004-RD			

DRY RISER AND WET RISER OUTLET CABINET



LANDING VALVE CABINET				
	TECHNICAL SPECIFICATION			
Dimension	395mm(w) x 595mm(H) x 295mm(D)			
Material	Mild Steel			
Thickness	1.2mm			
Glass	Wire Mesh Reinforcement			
Installation	Recess Mounting			
Paint Finish	Epoxy Powder Red			
Code No	CAB286-MS-LDV-RD			



PRESSURE REDUCING VALVE CABINET				
	TECHNICAL SPECIFICATION			
Dimension	455mm(w) x 750mm(H) x 307mm(D)			
Material	Mild Steel			
Thickness	1.2mm			
Glass Wire Mesh Reinforcement				
Installation	nstallation Recess Mounting			
Paint Finish	Finish Epoxy Powder Red			
Code No CAB295-MS-PRV-UK (with key lock)				

Optional: Night Latch Lock/Bird Lock available on request.



HOSE CABINET











MODEL A HOSE CABINET			
	TECHNICAL SPECIFICATION		
Dimension	800mm (W) x 1000mm (H) x 300mm (D)		
Material	Mild Steel		
Thickness	1.2mm		
Installation	Wall Mounted		
Capacity	1 No Landing Valve, 1 No Hose Cradle, 1 No 2-1/2" x 30m Hose		
Paint Finish	Epoxy Powder Red		
Code No	WRS087-MS-MAX-RD		

MODEL B HOSE CABINET			
	TECHNICAL SPECIFICATION		
Dimension	900mm (W) x 1100mm (H) x 300mm (D)		
Material	Mild Steel		
Thickness	1.2mm		
Installation	Wall Mounted		
Capacity	1-1/2" or 2-1/2" Hose Rack Assembly		
Paint Finish	Epoxy Powder Red		
Code No	WRS087-MS-MBX-RD		

MODEL C HOSE CABINET				
	TECHNICAL SPECIFICATION			
Dimension	560mm (W) x 1163mm (H) x 300mm (D)			
Material	Mild Steel			
Thickness	0.9mm			
Installation	Floor Mounted			
Capacity	2 Nos Diffuser Nozzle, 2 Length of Hose 2-1/2" x 30m (Type 1)			
Paint Finish	Epoxy Powder Red			
Code No	HYD071-MS-MC-RD			

MODEL D HOSE CABINET			
	TECHNICAL SPECIFICATION		
Dimension	590.0mm (W) x 610.0mm (H) x 340.0mm (D)		
Material	Mild Steel		
Thickness	0.9mm		
Installation	Wall Mounted		
Capacity	2 Nos Diffuser Nozzle, 2 Length of Hose 2-1/2" x 30m (Type 1)		
Paint Finish	Epoxy Powder Red		
Code No	HYD071-MS-MDX-RD		

	MODEL E HOSE CABINET TECHNICAL SPECIFICATION			
Dimension	900mm (W) x 750mm (H) x 500mm (D)			
Material	Mild Steel			
Thickness	1.2mm			
Installation	Floor Mounted			
Capacity	2 Nos Fire Extinguisher 9.0kg			
	2 Nos 2-1/2" x 30m Canvas Hose (Type 1)			
	2 Nos Diffuser Nozzle			
	1 No Dividing Breeching			
Paint Finish	Epoxy Powder Red			
Code No	HYD085-MS-ME-RD			



FIRE EXTINGUISHER CABINET



TECHNICAL SPECIFICATION					
Thickness	0.9mm	0.9mm			
Installation	Wall Mounted				
Paint Finish	Epoxy Powder Red				
Code No.	Code No. Capacity Size Material				
FEX146-MS-025-RD	1 pc 2.5kg Box	225mm (W) x 560mm (H) x 150mm (D)	Mild Steel		

Code No.	Capacity	Size	Material
FEX146-MS-025-RD	1 pc 2.5kg Box	225mm (W) x 560mm (H) x 150mm (D)	Mild Steel
FEX146-MS-045-RD	1 pc 6.0kg Box	280mm (W) x 546mm (H) x 203mm (D)	Mild Steel
FEX146-MS-090-RD	1 pc 9.0kg Box	280mm (W) x 710mm (H) x 260mm (D)	Mild Steel
FEX146-MS-LOC-RD	1pc 9kg Box	280mm (W) x 660mm (H) x 220mm (D)	Mild Steel
FEX146-MS-050-RD	1pc 5.0kg CO2	280mm (W) x 830mm (H) x 260mm (D)	Mild Steel
FEX146-SS-STD-NA	1 pc 9.0kg Box	280mm (W) x 710mm (H) x 260mm (D)	Stainless Steel
FEX145-MS-090-RD	2pcs 9kg Box	560mm (W) x 710mm (H) x 260mm (D)	Mild Steel
FEX166-MS-050-RD	2pcs 5kg CO2	560mm (W) x 820mm (H) x 260mm (D)	Mild Steel










TECHNICAL SPECIFICATION				
Thickness	0.9mm			
Installation	Wall Moun	Wall Mounted		
Paint Finish	Epoxy Pov	Epoxy Powder Red		
Code No.	Capacity	Size	Material	
FEX169-SS-060-NA	1 pc 6.0kg Box	280mm (W) x 570mm (H) x 250mm (D)	Stainless Steel	
FEX169-SS-090-NA	1 pc 9.0kg Box	280mm (W) x 690mm (H) x 250mm (D)	Stainless Steel	
FEX169-MS-060-RD	1 pc 6.0kg Box	280mm (W) x 570mm (H) x 250mm (D)	Mild Steel	
FEX169-MS-090-RD	1 pc 9.0kg Box	280mm (W) x 690mm (H) x 250mm (D)	Mild Steel	
FEX169-MS-050-RD	1 pc 5.0kg CO2	280mm (W) x 830mm (H) x 250mm (D)	Mild Steel	
FEX146-FG-060-T2	1 pc 6.0kg ABC or 2.0kg CO2	300mm (W) x 670mm (H) x 230mm (D)	Plastic	
FEX146-FG-060-T3	2 pcs 6.0kg ABC or 2.0kg CO2	540mm (W) x 715mm (H) x 270mm (D)	Plastic	

Optional: Indoor and Outdoor Cabinets available on request.

Electrolytic Galvanised (EG) or stainless steel material available on request.



SPRINKLER ALARM VALVE



Supply

The alarm valve is an alarm device designed for installation in a sprinkler system. It is used to actuate a fire alarm when flow of water from the sprinkler system exceeds that of a single sprinkler. When a sprinkler is in operation, the resulting water flow lowers the pressure in the sprinkler system. The greater water supply pressure then causes the alarm valve clapper to open. The seat ring opening of the alarm valve allows the water to flow into the alarm line connection which will then operate the alarm gong.

The by-pass connection in the check valve allows pressure surges from the supply to by-pass the alarm valve clapper. An excess system pressure is thus created which steadies the clapper.

A Retard Chamber is used when the water supply pressure fluctuates, such as public main water supply. It is used to prevent false alarms caused by surges or fluctuations in pressure.

SPECIFICATIONS

Working pressure : 175Psi (12bar) Factory hydrostatic test pressure: 350Psi (24bar)

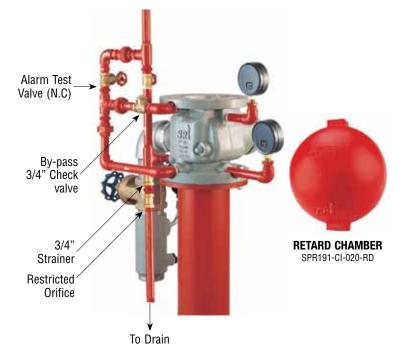
: ANSI B16.1 125 FF Flange Flange Connections

Thread Connections : BSP Thread

Code No.	Valve Size	Friction Loss
SPR182-CI-100-GY	4" (100mm)	5.0m (equivalent length)
SPR182-CI-150-GY	6" (150mm)	8.0m (equivalent length)

Note: retard chamber, trim parts, alarm gong and water motor and pressure switch to be ordered separately





FLOWMETER

The sprinkler system flowmeter is designed to test the rate of flow available for coverage of various hazards.

FLOWMETER APPLICATION:

Flowmeter can be used in wet and dry sprinkler Systems in all hazard groups, which complies to L.P.C.Codes.

Code No.		Description	Hazard Group
Flowmeter	Gauges	Description	Orifice Size (mm)
SPR165-LA-XLH-GY	SPR158-XLH	XLH	21.0/18.5
SPR165-LA-OH1-GY	SPR158-0H1	OH1	31.0
SPR165-LA-0H2-GY	SPR158-0H2	0H2	40.0
SPR165-LA-0H3-GY	SPR158-0H3	0H3	45.0
SPR165-LA-0H3SGY	SPR158-0H3S	OH3 Special	50.0
SPR165-LA-XHH-GY	SPR158-XHH-10.0	XHH 10.0 mm/min	62.0
SPR165-LA-XHH-75	SPR158-XHH-07.5	XHH 7.5 mm/min	58.5

Note: The drain pipework down stream of the orifice plate must have a friction loss of less than 300 mb.

To Drain



SPRINKLER SYSTEM ACCESSORIES



SINGLE LOW PRESSURE CONTROL FEATURES

Pressure range : 1 to 10 bar Differential pressure 1 to 3 bar Single-Pole Double Throw (SPDT) contacts Adjustment of range and differential can be done by turning the hexagonal screw

APPLICATIONS

Pressure sensing of sprinkler system to provide automatic starting of sprinkler system pumps.



FLOWSWITCH

Single-Pole Double Throw (SPDT) flow switch. To provide an electrical alarm signal when a flow in the sprinkler system occurs.

Operation of flowswitch may be checked by opening the inspection test valve.

Adjustable flow paddle, suitable for 1" to 6" pipe. 1" NPT thread connection for installation into screwed tee fitting.

Code No
Mounting

AUTOMATIC SPRINKLERSFEATURES

• Type : Upright, Pendent, Horizontal Sidewall

Category: Standard Response
 Quick Response
 Thread Size: 1/2" NPT
 Orifice Size: 5.6 (Factor K)

• Finishing : Chrome or Brass

SPRINKLER TEMPERATURE

Classification	Temperatures	Bulb Colour
Ordinary	155° F / 68°C	Red
Intermediate	175° F / 79°C	Yellow
Intermediate	200° F / 93°C	Green



PENDENT SPRINKLER HEAD

Code No.	Temperatures	Finishing
SPR-57-571-1-155	155° F / 68°C	Brass
SPR-57-571-9-155	155° F / 68°C	Chrome



IIPRIGHT SPRINKI FR HEAD

OI IIIUIII OI IIIIIINEELII IIEAD			
Code No.	Temperatures	Finishing	
SPR-57-570-9-155BR	155° F / 68°C	Brass	
SPR-57-570-9-155	155° F / 68°C	Chrome	



HORIZONTAL SIDEWALL SPRINKLER HEAD

Code No.	Temperatures	Finishing
SPR-57-577-9-155BR	155° F / 68°C	Brass
SPR-57-577-9-155	155° F / 68°C	Chrome

^{*} Optional : Automatic Sprinklers with special features available upon request.



SIGHT GLASS FLOW CONNECTION

This is used for visual checking of water flow and water filling of pipe at test point. To be installed in main drain lines and inspection test pipes.

Working pressure : 175Psi
Test pressure : 300Psi
Connection : 1" BSP thread

П	Code No	SPR004-GM-025-VL



RECESSED SPRINKLER ROSETTE

Suitable for 1/2" sprinkler Adjustable rosettes Stainless steel available

Code No.	Material
SPR178-MS-015-CH	M.S Chrome
SPR178-MS-015-WH	M.S Epoxy White



PLAIN SPRINKLER ROSETTE

Suitable for 1/2" sprinkler Stainless steel available

Code No.	Material
SPR173-MS-015-CH	M.S Chrome
SPR173-MS-015-WH	M.S Epoxy White



SPRINKLER GUARD

To be used for area where sprinkler may be susceptible to be accidentally struck

Code No.	Material
SPR179-MS-015-CH	M.S Chrome



SPRINKLER WRENCH

Used for installation of upright and pendent sprinklers

Code No.	Material
SPR177-MS-STD-BK	M.S. Epoxy Black



FLEXIBLE SPRINKLER DROPS

TECHNICAL DATA

• Temperature: 225 °F • Pressure: 175 psi • Connection: Inlet: 1" NPT

Outlet: 1/2" or 3/4" NPT

• Maximum Bend Radius: 4", 8"

*Do not bend within 2.52 inches from connection nuts.

• Maximum Number of Bend : Refer to Friction Loss Data • K-Factor: 1/2" Outlet: 5.6 gpm 3/4" Outlet: 8.0 gpm

FEATURES

- Lengths: 24", 36", 48", 60", 72"
 Outlet Reducer Dia. 3/8", 1/2", 3/4", 1" Straight or 90° Elbow
- . Type: Braided Unbraided

BRACKETS

- TBS System: T-Bar Grid Commercial Suspend Ceiling
- MSB, HCB System: Metal Stud / Sheetrock Suspend Ceiling

• Special lengths available on request


INSTALLATION



Commercial Type

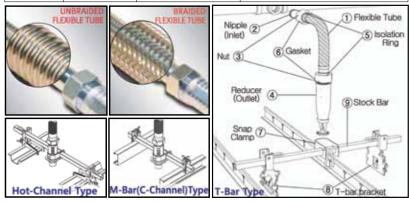


Exhaust Ducts Type



Friction Loss Data

Length (inch)	Outlet Connection	Maximum Number of 90° Bend	Equivalent Length of 1 in. Schedule 40 Pipe, ft
0.411	1/2"	1	6.8 / 18
24"	3/4"	1	4.7 / 18
36"	1/2"	2	11.5 / 31
30	3/4"	2	10.6 / 34
48"	1/2"	3	16.7 / 48
40	3/4"	3	12.7 / 51
COII	1/2"	4	20.6 / 60
60"	3/4"	4	17.0 /65
72"	1/2"	4	24.0 / 71
12	3/4"	4	19.8 /72







FLOW CONTROL EQUIPMENT

GATE VALVE



Operated





0.S & Y **Rising Stem Key** Rising Stem Operated Handwheel Operated

SPECIFICATION

· Non rising stem (handwheel or key operated) and O.S & Y

Body, bonnet, disc and handwheel material: Cast Iron or Ductile Iron, Cast iron to BS EN 1561 GR.220, Ductile iron to BS EN 1563 450/10 = EN-GJS450-10 (EN-JS1040)

1) Resilent Seat for Non Rising Stem PN16 and O.S & Y Available in

2) Metal Seat for Non Rising Stem PN10

Packing material: For Resilent Seat - EPDM/NBR O Rings

For Metal Seat – Polymide (Non-asbestos)

Stem material : Stainless steel Gasket Material : EPDM/Rubber

PN10 (10BAR)

Manufactured to BS ÉN 1171 Flange : BS 10 Table E

Working pressure: 10bar, 145Psi (WOG) Body test pressure: 15bar

Seat test pressure : 11bar

PN16 (16BAR)

Manufactured to BS 5163 & BS EN 1171

Flange: BS 10 Table E Working pressure : 16bar, 232Psi (WOG)

Body test pressure: 24bar Seat test pressure : 17.6bar

Size (mm)	Non Rising Stem PN10 & PN16		OS & Y Rising Stem PN16
	Key Operated	Handwheel Operated	Handwheel Operated
2-1/2" (65)	HYD073-DI65	HYD089-DI65	HYD092-DI65
3" (80)	HYD073-D180	HYD089-D180	HYD092-D180
4" (100)	HYD073-DI100	HYD089-DI100	HYD092-DI100
6" (150)	HYD073-DI150	HYD089-DI150	HYD092-DI150
8" (200)	HYD073-DI200	HYD089-DI200	HYD092-DI200
10" (250)	HYD073-DI250	HYD089-DI250	HYD092-DI250
12" (300)	HYD073-DI300	HYD089-DI300	HYD092-DI300

Optional: Cast Iron material available on request.

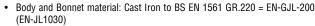


DUCTILE IRON GATE VALVE RESILIENT SEAT SPECIFICATION

- Design and manufactured to BS 5163
- · Disc material : Ductile Iron with EPDM/NBR vulcanization
- · Suitable for water, sewage and neutral liquid (maximum temperature to 70°C)
- Face to face dimension to BS 5163
- Flange dimension BS 4504 PN16
- Body, bonnet : Ductile Iron to BS EN 1563 450/10 = EN-GJS450-10 (EN-JS1040)
- · Working pressure: 16 bar
- · Available in key or handwheel operated
- · Pressure test on body: 24 bar · Stem material : Stainless steel • Pressure test on seat : 17 bar

Ductile Iron Gate Valve Resilient Seat	
Key Operated	
HYD073-DI65PN16	
HYD073-DI80PN16	
HYD073-DI100PN16	
HYD073-DI150PN16	
HYD073-DI200PN16	
HYD073-DI250PN16	
HYD073-DI300PN16	

CAST IRON Y-STRAINER **SPECIFICATION**



- Screen material: Stainless steel
- Flanged: BS10 Table E
- Working Pressure: 16 bar
- Test pressure: 20 bar
- Screen size: 2mm diameter

Size (mm)	Code No.	Туре
1" (25)	MIS249-CI-25BSPT	Screw
2" (50)	MIS249-CI-50BSPT	Screw
2-1/2" (65)	MIS249-CI-65TE	Flange
3" (80)	MIS249-CI-80TE	Flange
4" (100)	MIS249-CI-100TE	Flange
6" (150)	MIS249-CI-150TE	Flange
8" (200)	MIS249-CI-200TE	Flange





FLOW CONTROL EQUIPMENT



Lever ()perated
---------	----------

Handwheel with

Groove end with monitor switch

Electrical operated

BUTTERFLY VALVE DESIGN FEATURES

Manufactured to BS 593

Epoxy paint internal and external Installation horizontal or vertical

Working Pressure : 16 Bar Working Temperature: -20°c to +120°C

: 17.6 Bar Seat Test Pressure **Body Test Pressure** : 24 Bar Service Fluids : Water, Oil or Gas

PN 16 or Table E Flanges Sealing ring : EPDM

: Cast Iron BS EN 1561 GR.220=EN-GJL-200 Body

(EN-JL1030) Shaft : Stainless steel

Size	Model No. Lever Operated	Model No. Handwheel Operated	Model No. Groove end	Model No. Electrical Operated
2-1/2" (65)	SPR169-CI-065-BL	SPR168-CI-065-BL	SPR166-CI-065-BL	SPR167-CI-065-BL
3" (80)	SPR169-CI-080-BL	SPR168-CI-080-BL	SPR166-CI-080-BL	SPR167-CI-080-BL
4" (100)	SPR169-CI-100-BL	SPR168-CI-100-BL	SPR166-CI-100-BL	SPR167-CI-100-BL
6" (150)	SPR169-CI-150-BL	SPR168-CI-150-BL	SPR166-CI-150-BL	SPR167-CI-150-BL
8" (200)	SPR169-CI-200-BL	SPR168-CI-200-BL	SPR166-CI-200-BL	SPR167-CI-200-BL
10" (250)	SPR169-CI-250-BL	SPR168-CI-250-BL	SPR166-CI-250-BL	SPR167-CI-250-BL
12" (300)	SPR169-CI-300-BL	SPR168-CI-300-BL	SPR166-CI-300-BL	SPR167-CI-300-BL



SWING CHECK VALVE SPECIFICATION

• Design and manufactured to BS EN 12334

· Working pressure 16 bar

• Body : Cast Iron BS EN 1561 GR.220 = EN-GJL-200 (EN-JL1030)

· Seat ring: Bronze

• Flange ends to BS EN 1092 PN16

• Test pressure 24 Bar · Hinge pin: Brass

Size (mm)	Model No.	Face to face (mm)
2-1/2"(65)	HYD096-CI-065PN16	216
3"(80)	HYD096-CI-080PN16	241
4"(100)	HYD096-CI-100PN16	292
6"(150)	HYD096-CI-150PN16	356
8"(200)	HYD096-CI-200PN16	495



SILENT CHECK VALVE **SPECIFICATION**

Prevents water hammer due to flow reversal, as valve will completely close before reversal of flow takes place.

PN16 or Table E Flange connection Working Pressure : 16 Bar Seat Test Pressure : 17.6 Bar

Body Test Pressure : 24 Bar Installation : Vertical

Size (mm)	Model No.	Face to face (mm)
2-1/2" (65)	HYD082-CI-65PN16	140
3" (80)	HYD082-CI-80PN16	152
4" (100)	HYD082-CI100PN16	184
6" (150)	HYD082-CI150PN16	248
8" (200)	HYD082-CI200PN16	318





WAFER CHECK VALVE

SPECIFICATION

Working Pressure: 16 Bar Factory pressure test: 24 Bar

Body material: Cast iron BS EN 1561 GR.220

Disc material: Ductile iron

Seat: EPDM

Suitable for BS 10, BS EN 1092 and ANSI 150 flange

Size (mm)	Code No.
2-1/2" (65)	SPR189-CI-065-BL
3" (80)	SPR189-CI-080-BL
4" (100)	SPR189-CI-100-BL
6" (150)	SPR189-CI-150-BL
8" (200)	SPR189-CI-200-BL



FLOW CONTROL EQUIPMENT



BALL FLOAT VALVE

MATERIAL

Valve Body: Bronze BS 1400 Valve Lever: Stainless Steel 304 Ball Float: Stainless steel

Valve Seat: NBR
Pressure Test: 20 bar

• Inlet connection : BSP Thread

Size (mm)	Code No.
2" (50)	SPR103-GM-050-NA
3" (80)	SPR103-GM-080-NA
4" (100)	SPR103-GM-100-NA
6" (150)	SPR103-GM-150-NA

물

Female Screw Union Double



Flange Type Double Sphere



Flange Type Single Sphere

FLEXIBLE EXPANSION JOINT SPECIFICATION

- · Body: Polarized Rubber
- · Lining: Nylon Cord Fabric
- Frame: Forged steel EN S235JR
- Flanged: Mild steel BS 10 Table E
- Working Pressure: 16barBurst pressure: 45bar
- Gasket or packing not required
- Temperature range: -10°c to 105°c

FEMALE SCREW UNIONS

Size (mm)	Code No.
1" (25)	MIS251-MS-25BSP
1-1/2" (38)	MIS251-MS-40BSP
2" (50)	MIS251-MS-50BSP
2-1/2" (65)	MIS251-MS-65BSP

DOUBLE SPHERE (FLANGE)

Size (mm)	Code No.
2-1/2" (65)	MIS252-MS-65TE
3" (80)	MIS252-MS-80TE
4" (100)	MIS252-MS-100TE
6" (150)	MIS252-MS-150TE
8" (200)	MIS252-MS-200TE

SINGLE SPHERE (FLANGE)

Size (mm)	Code No.
2-1/2" (65)	MIS253-MS-65TE
3" (80)	MIS253-MS-80TE
4" (100)	MIS253-MS-100TE
6" (150)	MIS253-MS-150TE
8" (200)	MIS253-MS-200TE

VORTEX INHIBITOR

MATERIAL

Mild Steel Galvanised or Stainless steel

FEATURES

- Suitable for suction lift or positive head condition
- Flange connection to BS 10 Table E
- · Prevent forming of vortex and air entry to pump

Size (mm)	Code No.
2-1/2" (65)	SPR001-MS-065-CH
3" (80)	SPR001-MS-080-CH
4" (100)	SPR001-MS-100-CH
6" (150)	SPR001-MS-150-CH
8" (200)	SPR001-MS-200-CH
10" (250)	SPR001-MS-250-CH





CO2 EXTINGUISHING SYSTEM

CO2 SYSTEM SETUP TYPE A, WITH SOLENOID ACTUATED PILOT CYLINDER



Item	Part No.	Description
1	C02001-CS-450-KV	45Kg CO2 cylinder
2	CO2023-BR-XXX-XX	CO2 K Valve
3	C02005-RB-015-BK	1/2" x 18" Discharge hose with Check valve
4	C02058-RB-300-BK	Pilot loop 1/4 " x 300mm
5	C02054-CS-020-SP	Pilot cylinder with Solenoid valve 2.0kg
6	C02014-VP-038-UF	Brass Vent Plug 3/8
7	C02069-BR-020-NA	Safety valve 3/4" BSP
8	C02058-RB-457-BK	Pilot loop 1/4" x 457mm

CO2 SYSTEM SETUP TYPE B, WITH PYROCHARGE ACTUATION



Item	Part No.	Description
1	C02001-CS-450-KV	45Kg CO2 cylinder
2	CO2023-BR-XXX-XX	CO2 K Valve
3	C02005-RB-015-BK	1/2" x 18" Discharge hose with Check valve
4	C02058-RB-300-BK	Pilot loop 1/4 " x 300mm
5	C02058-RB-360-BK	Pilot loop 1/4" x 360mm
6	C02002-SF-1	Pyrocharge 24VDC
7	C02019-SH-015-ZP	Tee Connector
8	C02024-CS-003-NA	1/8" Plug
9	C02014-VP-038-UF	Brass Vent Plug 3/8
10	C02069-BR-020-NA	Safety valve 3/4" BSP

WEIGHT MONITORING SYSTEMS





This device is used to automatically monitor the contents of the CO2 cylinder. When the CO2 gas falls the indicator on the device will show that it is empty and an optional Micro-switch can be installed to send a signal to the control panel. This is the most effective method of monitoring the CO2 gas in the cylinders.

Item	Part No.	Description
1	CO2015-MS-XXX-NA	Weight Check Device
2	CO2013-MS-SWI-NA	Monitor Switch
3	CO2016-MS-XXX-NA	Hanging Bracket



CO2 EXTINGUISHING SYSTEM COMPONENTS





Size	Code No
1.25kg CO2	C02054-CS-001-SP
2kg CO2	C02054-CS-020-SP



Standard Nozzle



Discharge Nozzle With Horn

CO2 MULTIJET DISCHARGE NOZZLES

Discharge nozzle with horn type is used for diffusing CO2 gas to prevent scattering of burning material. Nozzle material: Brass CZ 121

Horn material: Aluminium alloy

CO2 nozzles in total flooding system should be arrange in the protected space in a manner to ensure equal distribution of CO2 gas during a discharge.

Size	Code No. Type Standard	Code No. With Horn
1/2" (15)	C02011-BR-015-RH	C02007-LA-015-MS
3/4" (19)	C02011-BR-020-RH	C02007-LA-020-MS
1" (25)	C02011-BR-025-RH	C02007-LA-025-MS

PRESSURE OPERATED DIRECTIONAL VALVE

When two or more areas are to be protected using a same bank of CO2 cylinders, a Pressure Operated Directional (POD) valve is installed in each of the CO2 main feed pipe leading to the designated areas. CO2 gas from pilot cylinders connected to the inlet port will open valve.

Size (mm)	Code No.
1 1/4" (32)	C02010-CS-032-NA
1-1/2" (38)	C02010-CS-040-NA
2" (50)	C02010-CS-050-NA
2-1/2" (65)	C02010-CS-065-NA
3" (80)	C02010-CS-080-NA
4" (100)	C02010-CS-100-NA
6" (150)	C02010-CS-150-NA



DISCHARGE HOSE AND PILOT LOOP HOSE

- · Specification: SAE 100R1AT
- Min. Burst Pressure 8000Psi (1/2"), 11000Psi (1/4")
- Test Pressure: 3000Psi
- · Min. Bend Radius: 100mm

Code No	Description
CO2005-RB-015-BK	Discharge Hose c/w check valve
C02058-RB-300-BK	Pilot Loop Hose



FIRE CURTAIN

Actuated by 24VDC tripping device. Install on top of louvers or opening.

Code No	Description
FAS253-FG-XXX-WH	Fire curtain c/w steel cable
FAS254-NO-24V-RD	Box c/w solenoid tripping device



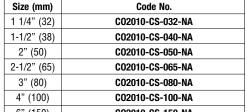
MANIFOLD PRESSURE SWITCH

Code No	CO2012-XX-XXX-XX

CO2 CYLINDER 68L

- Test Pressure: 250Bar
- Empty Weight: 75Kg
- Finishing: Red
- CO2 Capacity: 45Kg
- Manufacture to: BS5045 Part 1
- Material: Mn Steel, Thread: 28.8 x 14" TPI
- Filling Ratio: 0.667
- Develop Pressure: 70Bar (1015Psi) @ 20°C

Code No	CO2001-CS-450-KV







HFC 227ea/CO2 EXTINGUISHING SYSTEM COMPONENTS



MANUAL PULL BOX (WITH MICROSWITCH)

Use for remote emergency manual operation. Mild steel painted Red Epoxy

INSTALLATION GUIDE

Steel cable attached at manual lever of pilot cylinder. Run all cable straight and use corner pulleys to change direction. Ensure cable is protected with conduit.

Code No	Description	
CO2072-MS-STD-RD	CO2 manual pull station	



SOUNDER

Operating Voltage : 24VDC

Code No	FAS-4A-CS100
GOUE NO	FAS-4A-Y04-24V



MANUAL RELEASE / ABORT UNIT

Operating Voltage : 2 Amps @ 28VDC

Code No	Function	
FAS258-AB-28V	With Abort Function	
FAS258-NAB-28V	W/O Abort Function	



APOLLO S65 SMOKE AND **HEAT DETECTOR & BASE**

: 17 - 28 Volts Operating Voltage

	FAS-1B-55000-317
Code No	FAS-1B-55000-122
	FAS-1B-45681-200 (Base)



FLASH ALARM BEACON LIGHT

Operating Voltage : 24VDC

Code No FAS-4A-V4-24VDC



OPTICAL SMOKE DETECTOR

: 17 - 28 Volts Operating Voltage

Code No FAS-EA-318-2



MANUAL CALL POINT

: 10 Amps @ 24VDC Rating

FAS221-SRI-24V Code No



HC RATE OF RISE HEAT DETECTOR

Operating Voltage : 24VDC

FASHC-306A Code No



KEY SWITCH

: 2 Amps @ 24VDC Rating

Codo No	FAS260-LA-28V-RD
Code No	FAS260-PS-28V-RD



BATTERY OPERATED SMOKE DETECTOR

: DC 9V Battery Operated by

Code No FAS192-SD728



6" ALARM BELL

Operating Voltage : 24VDC

Code No FAS194-LA-150-RD



DISCHARGE INDICATOR

Operating Voltage : 24 VDC

Code No FAS251-24VDC-STD



CONTROL PANELS

Main Power Requirement : 220 - 240VAC

Code No	ZONE	
FAS002-NO-002-RD	2 ZONE	
FAS002-NO-004-RD	4 ZONE	
FAS002-NO-006-RD	6 ZONE	
FAS002-NO-008-RD	8 ZONE	
FAS002-NO-010-RD	10 ZONE	
FAS002-NO-012-RD	12 ZONE	



EXIT SIGN

Supply Voltage : 240VDC

ı		FASKSB-15 (KELUAR)
Code No		FASESB-15 (EXIT)
		FASEXS-DD (DOUBLE FACE EXIT SIGN)
		FASEXSG (SINGLE SIDE LED GREEN EXIT SIGN)



SMOKE TESTER

Code No FA3202-2303	Code No	FAS262-250S
---------------------	---------	-------------



HFC 227ea GAS EXTINGUISHING SYSTEM



APPLICATION AREA

Control rooms, Computer rooms, Telecommunication facilities, Libraries, Museums

SYSTEM FEATURES

- No residual after discharge
- Design concentration 7%
- Electrical non conductive
- Suitable for occupied rooms
- 25Bar operating pressure Effective for flammable liquids & solid combustible materials
- · Complete discharge time 10 sec
- · Optional: 42Bar operating pressure

DESIGN STANDARDS

Design, installation and inspection requirements are carried out according to NFPA 2001

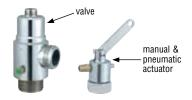
EXTINGUISHING AGENT SPECIFICATION:

HFC 227ea is a clean agent as describe in NFPA 2001. It is a halocarbon chemical nomenclature Heptafluoroprapane.

SRI's HFC 227ea gas extinguishing agent is an Underwriters Laboratories (UL) recognized component and complies with NFPA Standard 2001.

Ozone Depletion Potential (ODP) Atmospheric Lifetime Global Warming Potential 100-year time horizon (CO2 = 1.0) : 2900

ltem	Part No	Description			
1	SPS-1C-004-32L	CYLINDER 32L			
	SPS-1C-004-52L	CYLINDER 52L			
	SPS-1C-004-100L	CYLINDER 100L			
	SPS-1C-004-120L	CYLINDER 120L			
•	SPS-1C-004-150L	CYLINDER 150L			
	SPS-1C-004-180L	CYLINDER 180L			
	SPS-1C-004-200L	CYLINDER 200L			
2	SPS-1C-001-HVC40	VALVE CLEAN AGENT HVC 40			
	SPS-1C-001-HVC60	VALVE CLEAN AGENT HVC 60			
3	SPS-1C-003-MPAV	MANUAL & PNEUMATIC ACTUATOR			
4	SPS-HFC-4318	PILOT LOOP 1/4" X 431.8MM			
5	SPS-HFC-8636	PILOT LOOP 1/4" X 863.6MM			
6	C02054-CS-020-SP	PILOT CYLINDER WITH SOLENOID & GAUGE			
	SPS-1C-005-50MM	50MM DISCHARGE HOSE WITH CHECK VAL			
	SPS-1C-006-50MM	OUNINI BIOGRAFIA TIOGE WITH GILLON WILVE			
7	SPS-1C-005-65MM	65MM DISCHARGE HOSE WITH CHECK VALVE			
	SPS-1C-006-65MM	CONTRACTOR WITH CITED WITH CITED WILLIE			
	SPS-1C-007-15MM	15MM NOZZLE			
8	SPS-1C-007-20MM	20MM NOZZLE			
	SPS-1C-007-25MM	25MM NOZZLE			
9	CO2070-BR-XXX-XX	CO2 SOLENOID ACTUATOR 24DC-K VALVE			







CYLINDER CAPACITY (LITRES)	VALVE	VALVE OUTLET SIZE	INTERNAL DIAMETER (MM)	HEIGHT FROM THE DEEPEST POINT TO BASE OF NECK RING (MM)
32L	HVC40	2" BSP	324 (12.8")	479
52L	HVC40	2" BSP	324 (12.8")	739
100L	HVC40	2" BSP	406 (16")	905
120L	HVC60	2-1/2" BSP	406 (16")	1070
150L	HVC60	2-1/2" BSP	406 (16")	1316
180L	HVC60	2-1/2" BSP	462 (18")	1215
200L	HVC60	2-1/2" BSP	462 (18")	1345


























The BrandLaureate Awards

Star Outstanding Business Awards



Silver Award Best Use of Media



Platinum Award Global Market



Silver Award Community



The BrandLaureate Awards



Malaysia Power Brand




Asia Pacific Super Excellent Brand











Steel Recon Industries Sdn. Bhd.

No 8, Jalan Subang 7, Taman Perindustrian Subang, 47610 Subang Jaya,

Selangor Darul Ehsan, Malaysia.

Email : international.sales@sri.com.my

: local.sales@sri.com.my

: spd@sri.com.my

: info@sri.com.my

Website: www.sri.com.my GPS Coordinates: E 101° 35'30.8" N 3°2'4.3"

